

Report for the Year Ended March 31, 2016

(Accompanying Documents for the 62nd Ordinary General Meeting of Shareholders)

KYOCERA Corporation

Please note that this is an English translation of the Japanese original of the Report for the Year Ended March 31, 2016 of Kyocera Corporation distributed to shareholders in Japan. The translation is prepared solely for the reference and convenience of foreign shareholders. In the event of any discrepancy between this translation and the Japanese original, the latter shall prevail.

Table of Contents

Kvocera	Management	Philosophy
ixvoccia	Management	T IIIIOSODII V

Greetings	1
(Accompanying Documents for the 62 nd Ordinary General Meeting of Shareholders)	2
Business Report	2
1. Current Conditions of Kyocera Corporation and its Consolidated Subsidiaries	2
2. Shares	18
3. Directors and Audit & Supervisory Board Members	19
4. Accounting Auditor	22
5. System and Policy	23
Consolidated Balance Sheets	29
Consolidated Statements of Income	31
Consolidated Statement of Equity	32
Consolidated Cash Flows (For Reference Only)	32
Balance Sheets	33
Statements of Income	35
Statement of Changes in Net Assets	36
Copy of Audit Report of Accounting Auditors on Consolidated Financial Statements	37
Copy of Audit Report of Accounting Auditors	39
Copy of Audit Report of Audit & Supervisory Board	41

Kyocera Management Philosophy

Corporate Motto



"Respect the Divine and Love People"

Preserve the spirit to work fairly and honorably, respecting people, our work, our company and our global community.

Management Rationale

To provide opportunities for the material and intellectual growth of all our employees, and through our joint efforts, contribute to the advancement of society and humankind.

Management Philosophy

To coexist harmoniously with our society, our global community and nature. Harmonious coexistence is the underlying foundation of all our business activities as we work to create a world of prosperity and harmony.

Management Based on the Bonds of Human Minds

Kyocera started as a small, suburban factory, with no money, credentials or reputation. We had nothing to rely on but a little technology and 28 trustworthy colleagues. Nonetheless, the company experienced rapid growth because everyone exerted their maximum efforts and managers devoted their lives to earning the trust of employees. We wanted to be an excellent company where all employees could believe in each other, abandon selfish motives, and be truly proud to work. This desire became the foundation of Kyocera's management.

Human minds are said to be easily changeable. Yet, there is nothing stronger than the human mind. Kyocera developed into what it is today because it is based on the bonds of human minds.

Kazuo Inamori Founder and Chairman Emeritus

Greetings

We are pleased to present to you our Report for the Year Ended March 31, 2016 (hereinafter, "fiscal 2016" refers to the fiscal year ended March 31, 2016, with other fiscal years referred to in a corresponding manner).

In fiscal 2016, despite an increase in sales of components mainly for smartphones and automotive-related markets, net sales for fiscal 2016 fell below the level recorded in fiscal 2015 due to a decline in sales in the Telecommunications Equipment Group and solar energy business. Profit from operations remained on par with fiscal 2015 due primarily to improvement in profitability in the Applied Ceramic Products Group, despite the impact of reviews of asset valuation in the Electronic Device Group. Pre-tax income increased due mainly to the recording of gain on the sale of an asset. However, net income decreased since the amount that tax expenses decreased by on account of a revision of the tax system in Japan was less than in fiscal 2015.

Kyocera is planning a year-end dividend of 50 yen per share in light of the aforementioned results and our dividend policy. When aggregated with the interim dividend of 50 yen per share already paid, the total annual dividend for fiscal 2016 will be 100 yen per share, the same amount as fiscal 2015.

In fiscal 2016, Kyocera strengthened its system of software development with the aim of leaping to the next stage of growth while also implementing M&A such as in the automotive market. In addition, we decided to conduct business reorganization that included integrating group companies as a means to pursue further synergies. In fiscal 2017, we will strive to further maximize the collective strengths of the Kyocera Group.

We would very much appreciate your continued support of the Kyocera Group as we forge ahead with our endeavors.

Tetsuo Kuba Chairman of the Board and Representative Director

Goro Yamaguchi President and Representative Director (Accompanying Documents for the 62nd Ordinary General Meeting of Shareholders)

Business Report (April 1, 2015 to March 31, 2016)

1. Current Conditions of Kyocera Corporation and its Consolidated Subsidiaries

(1) Business Progress and Results

During fiscal 2016, the Japanese economy recorded low growth due mainly to a decline in personal consumption, despite improved corporate earnings and an increase in private capital investment. The U.S. economy expanded primarily on the back of improvement in the employment situation and growth in personal consumption, while the European economy continued to show a low level of growth and the slowdown in the Chinese economy became clearer.

With regard to the principal markets for Kyocera Corporation and its subsidiaries ("Kyocera Group" or "Kyocera"), shipment volume of smartphones grew in the digital consumer equipment market and sales volume increased in automotive markets in China and the United States.

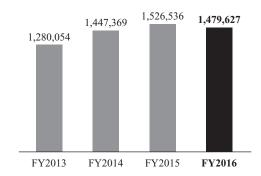
In Kyocera, sales in the Electronic Device Group and Fine Ceramic Parts Group increased, particularly in the smartphone and automotive-related markets. However, sales declined in the Telecommunications Equipment Group and the Applied Ceramic Products Group, including the solar energy business. As a result, consolidated net sales for fiscal 2016 amounted to ¥1,479,627 million, down ¥46,909 million, or 3.1%, compared with fiscal 2015.

Profit from operations amounted to ¥92,656 million on par with fiscal 2015 due primarily to improvement in profitability in the Applied Ceramic Products Group on the back of cost reductions, despite the recording of losses in the amount of approximately ¥23 billion, including an impairment of goodwill in the Electronic Device Group. Income before income taxes increased by ¥23,721 million, or 19.5%, to ¥145,583 million, compared with ¥121,862 million for fiscal 2015, due primarily to the recording of gain on the sale of an asset in the amount of approximately ¥20 billion.

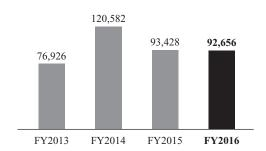
On the other hand, net income attributable to shareholders of Kyocera Corporation decreased by ¥6,828 million, or 5.9%, to ¥109,047 million, due to the decrease as compared with fiscal 2015 in the amount of income derived from revaluation of deferred tax assets and liabilities in line with a revision of the tax system in Japan.

Highlights of Consolidated Results

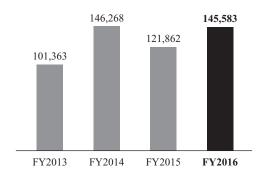
 $Net \ Sales \ ({\tt Yen \ in \ millions})$



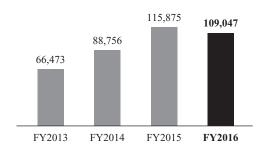
Profit From Operations (Yen in millions)



Income Before Income Taxes (Yen in millions)



Net Income Attributable to Shareholders of Kyocera Corporation (Yen in millions)



Notes:

- 1. The amounts, numbers of shares and ratios (%) in this report are rounded to the nearest unit.
- 2. Graphs in this report are presented solely for reference.

Consolidated Results by Reporting Segment

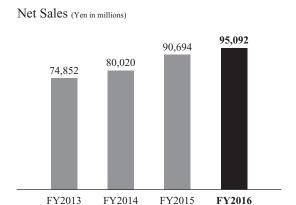
Fine Ceramic Parts Group

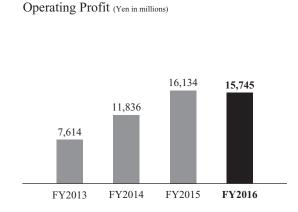
Sales Composition Ratio





Sales in this reporting segment increased compared with fiscal 2015 due primarily to increased sales of components for industrial machinery such as semiconductor processing equipment and of automotive components such as camera modules. Operating profit remained roughly on the same level as in fiscal 2015 due mainly to the effect of a change in product mix.

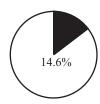




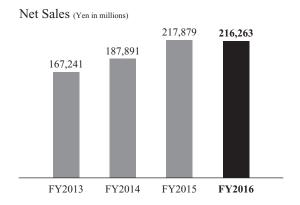
Semiconductor Parts Group

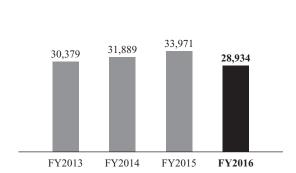
Sales Composition Ratio

Net Sales: ¥216,263 million, down 0.7% year on year Operating Profit: ¥28,934 million, down 14.8% year on year



Sales in this reporting segment remained roughly on par with those for fiscal 2015 while operating profit decreased due primarily to a decline in sales of packages for digital consumer equipment and the impact of a decline in product prices, despite an increase in sales of packages for the communications infrastructure market and packages for LEDs for the automotive market.



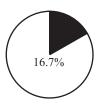


Operating Profit (Yen in millions)

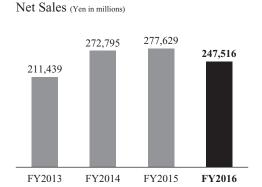
Applied Ceramic Products Group

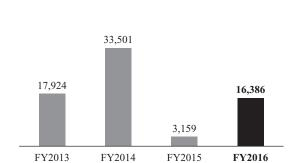
Sales Composition Ratio

Net Sales: ¥247,516 million, down 10.8% year on year Operating Profit: ¥16,386 million, up 418.7% year on year



Sales in the cutting tool business increased primarily for automotive-related markets. Conversely, sales decreased in the solar energy business due to a decline in sales in Japan, Kyocera's principal market, despite an increase in sales in the U. S. As a result, sales in this reporting segment decreased compared with fiscal 2015. Operating profit, however, increased due mainly to cost reduction efforts.



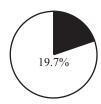


 $Operating\ Profit\ ({\tt Yen\ in\ millions})$

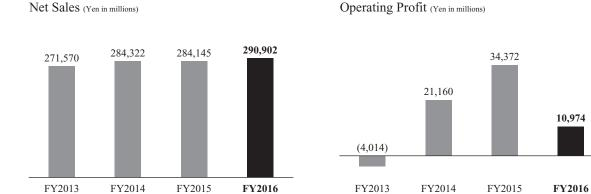
Electronic Device Group

Sales Composition Ratio

Net Sales: ¥290,902 million, up 2.4% year on year Operating Profit: ¥10,974 million, down 68.1% year on year



Sales in this reporting segment increased compared with fiscal 2015 due primarily to growth in sales of capacitors for smartphones and printing devices for industrial equipment as well as to the contribution of sales from Nihon Inter Electronics Corporation, which joined Kyocera Group in September 2015. Operating profit, however, decreased due mainly to the recording of losses, including an impairment of goodwill.



FY2013

FY2014

FY2015

FY2016

Telecommunications Equipment Group

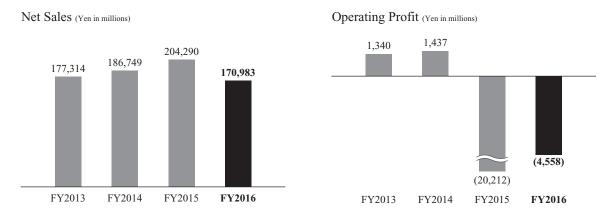
Sales Composition Ratio

Net Sales: ¥170,983 million, down 16.3% year on year

Operating Profit (Loss): \(\psi(4,558)\) million, improve \(\psi 15,654\) million year on year



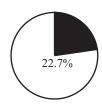
Sales of mobile phones with exceptional damage and water resistance grew steadily. However, sales in this reporting segment decreased compared with fiscal 2015 due to a decline in sales volume of PHS related products and low-end handsets. Despite the impact of the decline in sales, operating loss was reduced compared with fiscal 2015, during which a loss from impairment of goodwill was recorded.



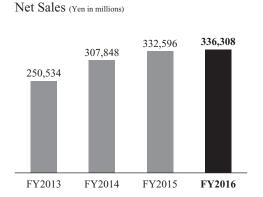
Information Equipment Group

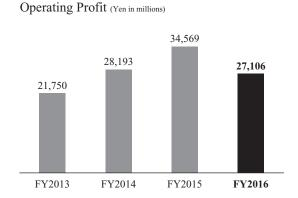
Sales Composition Ratio

Net Sales: ¥336,308 million, up 1.1% year on year Operating Profit: ¥27,106 million, down 21.6% year on year



Sales in this reporting segment increased compared with fiscal 2015 due to growth in sales volume of multifunctional peripherals and printers as result of active efforts to expand sales. On the other hand, operating profit decreased due to increased cost ratio of raw materials reflecting the effect of foreign currency exchange rate fluctuations.





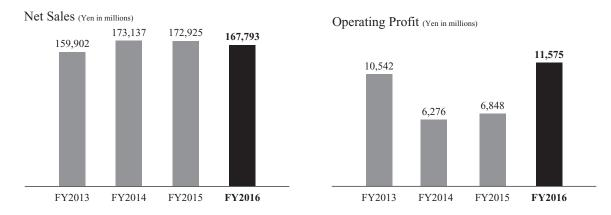
Others

Sales Composition Ratio

Net Sales: ¥167,793 million, down 3.0% year on year Operating Profit: ¥11,575 million, up 69.0% year on year



Sales in this reporting segment decreased compared with fiscal 2015 due primarily to a decline in sales of Kyocera Chemical Corporation. On the other hand, operating profit increased due mainly to gain on sales of assets.



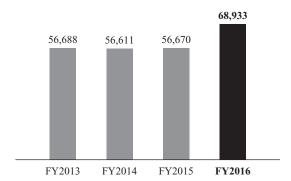
Note: The sum total of sales composition ratio shown on pages 4 to 10 shall not be 100% because "Adjustments and Eliminations" accounts for (3.0%) of consolidated net sales in fiscal 2016,

(2) Capital Expenditures

During fiscal 2016, Kyocera made capital expenditures to enhance production capacity for the digital consumer equipment market and automotive-related market in particular and productivity. As a result, capital expenditures for fiscal 2016 increased by ¥12,263 million, or 21.6%, to ¥68,933 million, compared with fiscal 2015.

Required funds for fiscal 2016 were mainly financed from internal resources.

Capital Expenditure (Yen in millions)



(3) Management Challenges

Kyocera has a wide range of management resources within the Kyocera Group, from materials technologies such as ceramics to components, devices, equipment, systems and services. Kyocera will strive to increase the sophistication of technologies, enhance new product development, expand sales by making the best use of sales networks, promote cost reductions and further reinforce management foundations by exploiting the collective capabilities of the Kyocera Group, which includes bolstering ties between businesses and Group companies. By doing so, Kyocera aims to be a high-growth, highly profitable company. Kyocera will focus on the following challenges:

i) Expand business in key markets

Kyocera views the information and communications market, automotive-related market, the environment and energy market and the medical and healthcare market as key markets and will strive to increase sales and profit by expanding existing businesses and creating new businesses in these markets. In addition, we will work to strengthen various technologies and product development with the aim of bolstering the proliferation of IoT (Internet of Things) and strive to secure new business opportunities.

In the information and communications market, Kyocera will work to develop and expand sales of high-value-added products that meet trends of more advanced performance and multiple functions in digital consumer equipment, which includes smartphones, as well as an increase in demand primarily for high capacity and high-speed transmission in each industrial market. In addition, efforts will be made to release new products and to cultivate new markets for telecommunications and information equipment that incorporate unique technologies and differentiate from the competition.

In automotive-related markets, we will strive to strengthen our framework by creating an organization that straddles the Kyocera Group so that we can take advantage of various business opportunities associated with increased electrification and environmental responsiveness of automobiles and proliferation of automated driving. We will take steps to increase share by expanding application of existing products and cultivating new customers as well as accelerate new product development by strengthening technology development and collaborating with customers.

In the environment and energy market, Kyocera will push ahead with business development, from energy creating business through solar power generating systems to energy storage business through the supply of electricity storage units and energy saving business that seeks to enhance efficiency of power consumption through an energy management system. In response to the rise in self-consumption of power created, we will seek to improve the conversion efficiency of solar modules, introduce a high-efficiency fuel cell system to market and expand sales of large storage batteries. At the same time, we will strive to expand business by strengthening the development of systems that contributes to the stable supply of power and power savings.

In the medical and healthcare market, Kyocera will expand the medical materials business, which includes artificial joints. Additionally, we will take advantage of business opportunities by pursuing synergies in technologies from materials to components and systems, and by linking up with external organizations. We will also work to reinforce new product development and expand business domain in healthcare-related markets.

ii) Enhance management foundations

Kyocera will strive to optimize its production system and expand production capacity with the aim of further boosting competitiveness. Overseas, we will pursue expansion of production items and production volume in Vietnam as well as thoroughly reduce production costs. In Japan, we will work to expand high-value-added products by leveraging sophisticated production technology capabilities. In addition, we will actively invest in business to drive future growth, which will include utilizing external management resources through M&A with the objective of bolstering existing businesses and creating new businesses.

Note: Forward-Looking Statements

Certain of the statements made in this document are forward-looking statements (within the meaning of Section 21E of the U.S. Securities and Exchange Act of 1934), which are based on our current assumptions and beliefs in light of the information currently available to us. These forward-looking statements involve known and unknown risks, uncertainties and other factors. Such risks, uncertainties and other factors include, but are not limited to the following:

- (1) General conditions in the Japanese or global economy;
- (2) Unexpected changes in economic, political and legal conditions in countries where we operate;
- (3) Various export risks which may affect the significant percentage of our revenues derived from overseas sales;
- (4) The effect of foreign exchange fluctuations on our results of operations;
- (5) Intense competitive pressures to which our products are subject;
- (6) Fluctuations in the price and ability of suppliers to provide the required quantity of raw materials for use in Kyocera's production activities;
- (7) Manufacturing delays or defects resulting from outsourcing or internal manufacturing processes;
- (8) Shortages and rising costs of electricity affecting our production and sales activities;
- (9) The possibility that future initiatives and in-process research and development may not produce the desired results;
- (10) Companies or assets acquired by us not produce the returns or benefits, or bring in business opportunities;
- (11) Inability to secure skilled employees, particularly engineering and technical personnel;
- (12) Insufficient protection of our trade secrets and intellectual property rights including patents;
- (13) Expenses associated with licenses we require to continue to manufacture and sell products;
- (14) Environmental liability and compliance obligations by tightening of environmental laws and regulations;
- (15) Unintentional conflict with laws and regulations or newly enacted laws and regulations;
- (16) Our market or supply chains being affected by terrorism, plague, wars or similar events;
- (17) Earthquakes and other natural disasters affecting our headquarters and major facilities as well as our suppliers and customers;
- (18) Credit risk on trade receivables;
- (19) Fluctuations in the value of, and impairment losses on, securities and other assets held by us;
- (20) Impairment losses on long-lived assets, goodwill and intangible assets;
- (21) Unrealized deferred tax assets and additional liabilities for unrecognized tax benefits; and
- (22) Changes in accounting principles.

Such risks, uncertainties and other factors may cause our actual results, performance, achievements or financial condition to be materially different from any future results, performance, achievements or financial condition expressed or implied by these forward-looking statements. We undertake no obligation to publicly update any forward-looking statements included in this document.

(4) Four-Year Financial Summary

	(Yen in millions except per share amount)			
	Fiscal 2013	Fiscal 2014	Fiscal 2015	Fiscal 2016
Net Sales	1,280,054	1,447,369	1,526,536	1,479,627
Income before Income Taxes	101,363	146,268	121,862	145,583
Net Income Attributable to Shareholders of Kyocera Corporation	66,473	88,756	115,875	109,047
Basic Earnings per Share Attributable to Shareholders of Kyocera Corporation (Yen)	181.18	241.93	315.85	297.24
Total Assets	2,282,853	2,636,704	3,021,184	3,095,049
Kyocera Corporation Shareholders' Equity	1,646,157	1,910,083	2,215,319	2,284,264
Kyocera Corporation Shareholders' Equity per Share (Yen)	4,486.91	5,206.48	6,038.57	6,226.58

Notes:

- 1. The consolidated financial statements are prepared in conformity with accounting principles generally accepted in the United States.
- 2. Basic earnings per share attributable to shareholders of Kyocera Corporation is calculated using the average number of shares in issue during each respective fiscal year and Kyocera Corporation shareholders' equity per share is calculated using the number of shares in issue excluding treasury stock at the end of each respective fiscal year.
- 3. As Kyocera Corporation undertook a stock split at the ratio of two-for-one of all common stock on October 1, 2013, earnings per share are computed under the assumption that the stock split had been undertaken at the beginning of the year ended March 31, 2013 in accordance with the standard related to earnings per share.
- 4. Net Sales for fiscal 2013 increased compared with fiscal 2012 due to increases in component demand for digital consumer equipment and in demand for solar energy systems in Japan, in addition to the impact of the depreciation of the yen. Net income attributable to shareholders of Kyocera Corporation decreased compared with fiscal 2012 due to additional recording of the environmental remediation charge at AVX Corporation.
- 5. Net sales for fiscal 2014 increased compared with fiscal 2013 due to increases in component demand for digital consumer equipment mainly for smartphones and in demand for solar energy systems in Japan, in addition to an increase in sales overseas in the Information Equipment Group, and this result marked record high. Net income attributable to shareholders of Kyocera Corporation increased compared with fiscal 2013 due to the effect of higher sales and enhancement of productivity as well as recording of the environmental remediation charge at AVX Corporation in fiscal 2013.
- 6. Net sales for fiscal 2015 marked record high as it did for the previous year due to increases in component sales for digital consumer equipment and automotive-related market. Net income attributable to shareholders of Kyocera Corporation increased compared with fiscal 2014 due mainly to the effect derived from the revaluation of deferred tax assets and liabilities in line with a revision of the tax system in Japan despite the recording of a loss from a review of asset valuation.
- 7. Performance for fiscal 2016 is as stated in "(1) Business Progress and Results" on previous pages.

(5) Principal Businesses (as of March 31, 2016)

Kyocera manufactures and sells a highly diversified range of products, including components involving fine ceramic technologies and applied ceramic products, telecommunications and information equipment, etc. The principal products and businesses are as follows:

Reporting Segment and Content of Business	Principal Product and Business		
Fine Ceramic Parts Group: Kyocera widely provides ceramic components for industrial machinery, information and communications, automotives and various other industrial sectors.	Components for Semiconductor Processing Equipment and Flat Panel Display Manufacturing Equipment Information and Telecommunication Components		
Semiconductor Parts Group: Kyocera provides packages for protecting electronic components and ICs and high-density multilayer printed wiring boards for electronic equipment.	Ceramic Packages Organic Multilayer Substrates Multilayer Printed Wiring Boards		
Applied Ceramic Products Group: Kyocera provides solar energy products, cutting tools, medical and dental implants, jewelry and applied ceramic related products such as ceramic knives.	Solar Power Generating Systems, Battery Energy Storage Systems Cutting Tools, Micro Drills Medical and Dental Implants Jewelry and Applied Ceramic Related Products		
Electronic Device Group: Kyocera provides various electronic components and devices in a wide range of market such as information and communications equipment, digital home appliances and industrial machinery.	Capacitors SAW Devices Connectors Crystal Components Liquid Crystal Displays Printing Devices Power Semiconductor Products (Discrete Products, Power Modules)		
Telecommunications Equipment Group: Kyocera provides high functionality and ultra ruggedized smartphones and mobile phones stick to facilitate ease of use in Japan and overseas.	Smartphones Mobile Phones PHS related Products M2M Modules		
Information Equipment Group: Kyocera provides a diverse lineup of printers and MFPs featuring outstanding environmental and economic performance as well as solutions that resolve customers' individual management issues.	Monochrome and Color Printers and Multifunctional Products Wide Format Systems Document Solutions Application Software Supplies		
Others: Kyocera provides information and communications services, materials for semiconductors and chemical materials.	Information Systems and Telecommunication Services Engineering Business Management Consulting Business Materials for Semiconductors, Chemical Materials Realty Development Business		

(6) Significant Subsidiaries (as of March 31, 2016)

Name of Subsidiary	Amount of Capital (Yen in millions and others in thousands)	Ownership by Kyocera Corporation (%)	Principal Business
Kyocera Circuit Solutions, Inc.*	¥4,000	100.00	Development, manufacturing and sale of organic multilayer packages and multilayer printed wiring boards
Kyocera Solar Corporation*	¥310	100.00	Sale of solar energy products
Kyocera Medical Corporation	¥2,500	100.00	Development, manufacturing and sale of medical materials
Kyocera Connector Products Corporation	¥400	100.00	Development, manufacturing and sale of electronic devices
Kyocera Crystal Device Corporation	¥16,318	100.00	Development, manufacturing and sale of electronic devices
Kyocera Display Corporation	¥4,075	100.00	Development, manufacturing and sale of electronic devices
Kyocera Document Solutions Inc	¥12,000	100.00	Development and manufacturing of information equipments
Kyocera Communication Systems Co., Ltd	¥2,986	76.30	Provision of engineering services and IT services
Kyocera Chemical Corporation*	¥10,172	100.00	Development, manufacturing and sale of electrical insulation materials
Shanghai Kyocera Electronics Co., Ltd	¥17,321	100.00	Manufacturing of fine ceramic-related products
Dongguan Shilong Kyocera Co., Ltd	HK\$472,202	90.00	Manufacturing of cutting tools and electronic devices
Kyocera (China) Sales & Trading Corporation	US\$10,000	90.00	Sale of fine ceramic-related products and cutting tools
Kyocera (Tianjin) Solar Energy Co., Ltd	US\$30,200	90.00	Manufacturing of solar energy products
Kyocera Telecom Equipment (Malaysia) Sdn. Bhd	MYR28,000	100.00	Manufacturing of telecommunications equipments
Kyocera Asia Pacific Pte. Ltd	US\$105	100.00	Sale of fine ceramic-related products, solar energy products and electronic devices
Kyocera International, Inc.	US\$34,850	100.00	Holding company and headquarters in North America
AVX Corporation	US\$1,763	69.06	Development, manufacturing and sale of electronic devices
Kyocera Fineceramics GmbH	EURO1,687	100.00	Sale of fine ceramic-related products and electronic devices

Asterisk (*) shows Kyocera Corporation reorganized its business as described below, effective as from April 1, 2016.

Kyocera Circuit Solutions, Inc. and Kyocera Chemical Corporation were merged into Kyocera Corporation.

Kyocera Corporation succeeded the business unit engaged in the sale of photovoltaic power generation systems of Kyocera Solar Corporation after its corporate split.

(7) Principal Business Sites (as of March 31, 2016)

Japan:

Kyocera Corporation Headquarters: 6 Takeda Tobadono-cho, Fushimi-ku, Kyoto, Japan

Hokkaido Kitami Plant Kyocera Circuit Solutions, Inc. (Kyoto)
Fukushima Tanagura Plant Kyocera Solar Corporation (Kyoto)
Nagano Okaya Plant Kyocera Medical Corporation (Osaka)

Mie Ise Plant Kyocera Connector Products Corporation (Kanagawa) Shiga Gamo Plant Kyocera Crystal Device Corporation (Yamagata)

Shiga Yohkaichi Plant Kyocera Display Corporation (Shiga)

Shiga Yasu Plant

Kagoshima Sendai Plant

Kagoshima Kokubu Plant

Kagoshima Hayato Plant

Kyocera Document Solutions Inc. (Osaka)

Kyocera Document Solutions Japan Inc. (Tokyo)

Kyocera Communication Systems Co., Ltd. (Kyoto)

Yokohama Office Kyocera Chemical Corporation (Tokyo)
Osaka Daito Office Kyocera Optec Co., Ltd. (Tokyo)

R&D Center, Keihanna (Kyoto) Kyocera Realty Development Co., Ltd. (Tokyo)

R&D Center, Kagoshima

Hotel Kyocera Co., Ltd. (Kagoshima)

Hotel Princess Kyoto Co., Ltd. (Kyoto)

Overseas:

Shanghai Kyocera Electronics Co., Ltd. (China)

Kyocera (Tianjin) Solar Energy Co., Ltd. (China)

Dongguan Shilong Kyocera Co., Ltd. (China)

Kyocera(China) Sales & Trading Corporation (China)

Kyocera Document Technology (Dongguan) Co., Ltd. (China)

Kyocera Precision Tools Korea Co., Ltd. (Korea)

Kyocera Korea Co., Ltd. (Korea)

Kyocera Telecom Equipment (Malaysia) Sdn. Bhd. (Malaysia)

Kyocera Asia Pacific Pte. Ltd. (Singapore) Kyocera Vietnam Co., Ltd. (Vietnam)

Kyocera Document Technology Vietnam Co., Ltd. (Vietnam)

Kyocera International, Inc. (U.S.A.)

Kyocera Industrial Ceramics Corporation (U.S.A.)

Kyocera America, Inc. (U.S.A.)

Kyocera Solar, Inc. (U.S.A.)

Kyocera Precision Tools, Inc. (U.S.A.)

Kyocera Communications, Inc. (U.S.A.)

AVX Corporation (U.S.A.)

Kyocera Document Solutions America, Inc. (U.S.A.)

Kyocera Document Solutions Europe B.V. (Netherlands)

Kyocera Document Solutions Deutschland GmbH (Germany)

TA Triumph-Adler GmbH (Germany)

Kyocera Fineceramics GmbH (Germany)

Kyocera Unimerco A/S (Denmark)

(8) Employees (as of March 31, 2016)

i) Consolidated

Reporting Segment	Number of Employees	Change from End of Fiscal	
Fine Ceramic Parts Group	3,185	Increase of	51
Semiconductor Parts Group	8,249	Decrease of	407
Applied Ceramic Products Group	7,932	Increase of	342
Electronic Device Group	20,237	Decrease of	205
Telecommunications Equipment Group	4,240	Increase of	92
Information Equipment Group	17,311	Increase of	1,169
Others	6,524	Increase of	15
Headquarters	1,551	Decrease of	13
Total	69,229	Increase of	1,044

Note: The number of employees represents the total number of regular employees who work full-time.

ii) Non-consolidated

Number of Employees	14,146
Change from the End of Fiscal 2015	
Average Age	41.1
Average Years of Service	

Note: The number of employees represents the total number of regular employees who work full-time.

2. Shares (as of March 31, 2016)

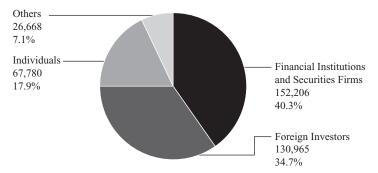
(1) Total Number of Shares Authorized to Be Issued: 600,000,000
 (2) Total Number of Shares Issued: 377,618,580
 (Of which, Number of Treasury Shares: 10,761,503)
 (3) Number of Shareholders: 57,785

(4) Major Shareholders (Top 10 Largest Shareholders)

Name	Number of Shares Owned (Shares in thousands)	Share Ownership Ratio (%)
The Master Trust Bank of Japan, Ltd. (Trust Account)	36,362	9.91
Japan Trustee Services Bank, Ltd. (Trust Account)	24,239	6.61
State Street Bank and Trust Company	18,924	5.16
The Bank of Kyoto, Ltd	14,436	3.94
Kazuo Inamori	11,212	3.06
Inamori Foundation	9,360	2.55
KI Enterprise Co., Ltd.	7,099	1.94
Trust & Custody Services Bank, Ltd. (Stock Investment Trust		
Account)	6,380	1.74
JP Morgan Chase Bank 385632	5,364	1.46
Stock Purchase Plan for Kyocera Group Employees	5,348	1.46

Note: Share ownership ratios are calculated after deduction of the treasury shares.

Shareholder Composition (Shares in thousands)



3. Directors and Audit & Supervisory Board Members

(1) List of Directors and Audit & Supervisory Board Members (as of March 31, 2016)

Position	Name	Area of Responsibility and Important Concurrent Post
Chairman of the Board and Representative Director	Tetsuo Kuba	
Vice Chairman of the Board and Representative Director	Tatsumi Maeda	In charge of Engineering and Technology
President and Representative Director	Goro Yamaguchi	President and Executive Officer
Director	Ken Ishii	Senior Managing Executive Officer General Manager of Corporate Cutting Tool Group
Director	Hiroshi Fure	Senior Managing Executive Officer General Manager of Corporate Automotive Components Group
Director	Yoji Date	Senior Managing Executive Officer President and Representative Director of Kyocera Connector Products Corporation
Director	Yoshihito Ohta	Managing Executive Officer Chairman of the Board and Representative Director of Kyocera Communication Systems Co., Ltd.
Director	Shoichi Aoki	Managing Executive Officer General Manager of Corporate Financial and Accounting Group
Director	Tadashi Onodera	Chairman of the Board and Director of KDDI Corporation
Director	Hiroto Mizobata	Representative of Mizobata Certified Public Accountant Office
Full-time Audit & Supervisory Board Member	Yoshihiro Kano	
Full-time Audit & Supervisory Board Member	Kouji Mae	
Audit & Supervisory Board Member	Osamu Nishieda	Attorney-at-law
Audit & Supervisory Board Member	Yoshinori Yasuda	Director of Research Center for Pan-Pacific Civilizations, Ritsumeikan University
Audit & Supervisory Board Member	Nichimu Inada	President and Representative Director of Family Inada Co., Ltd.
Audit & Supervisory Board Member	Yasunari Koyano	Attorney-at-law

Notes:

- 1. Important Concurrent Posts Undertaken by Directors and Audit & Supervisory Board Members in fiscal 2016.
 - (1) Mr. Tetsuo Kuba, Chairman of the Board and Representative Director, serve as Director and Chairman of the Board of AVX Corporation. Messrs. Tatsumi Maeda, Vice Chairman of the Board and Representative Director, Goro Yamaguchi, President and Representative Director, and Shoichi Aoki, Director, serve as Directors of AVX Corporation.
 - (2) Mr. Tetsuo Kuba, Chairman of the Board and Representative Director, serves as an Outside Director of KDDI Corporation.
 - (3) Mr. Tadashi Onodera, Director, serves as a Director of Okinawa Cellular Telephone Company and an Outside Director of Daiwa Securities Group Inc. And he served as a Representative Director of KDDI Corporation until June 17, 2015.
 - (4) Mr. Hiroto Mizobata, Director, serves as an Outside Director (the Audit committee) of Yamaki Co., Ltd. and of ES-CON JAPAN Ltd.
 - (5) Mr. Yasunari Koyano was Representative of Lawyer of Koyano LPC until February 1, 2016.
- 2. Important Concurrent Posts Undertaken by Outside Director and Audit & Supervisory Board Members, and their Relations with Kyocera Corporation
 - (1) Kyocera Corporation engages in transactions relating to sale of mobile phones, etc. with KDDI Corporation and Okinawa Cellular Telephone Company where Mr. Tadashi Onodera, Director, serves as Chairman of the Board and Director respectively. And there is no special interest between Kyocera Corporation and Daiwa Securities Group Inc. where he serves as an Outside Director.
 - (2) There is no special interest between Kyocera Corporation and Mizobata Certified Public Accountant Office where Mr. Hiroto Mizobata, Director, serves as a Representative. And also there is no special interest between Kyocera Corporation and, Yamaki Co., Ltd. and ES-CON JAPAN Ltd. where he serves as an Outside Director (the Audit committee).
 - (3) Kyocera Corporation engages in transactions relating to sale of ceramic products with Ritsumeikan University where Mr. Yoshinori Yasuda, Audit & Supervisory Board Member, serves as a Director of Research Center for Pan-Pacific Civilization, but there is no transaction with that Research Center.
 - (4) There is no special interest between Kyocera Corporation and Family Inada Co., Ltd. where Mr. Nichimu Inada, Audit & Supervisory Board Member, serves as President and Representative Director.
 - (5) There is no special interest between Kyocera Corporation and Koyano LPC where Mr. Yasunari Koyano, Audit & Supervisory Board Member, served as Representative Lawyer until February 1, 2016.
- 3. Messrs. Tadashi Onodera and Hiroto Mizobata are Outside Director and Messrs. Yoshinori Yasuda, Nichimu Inada and Yasunari Koyano are Outside Audit & Supervisory Board Members.
- 4. Kyocera Corporation has designated Mr. Hiroto Mizobata as independent Director and Messrs. Yoshinori Yasuda, Nichimu Inada and Yasunari Koyano as independent Audit & Supervisory Board Members as provided for in the rules of the Tokyo Stock Exchange.

(2) Director Retired During Fiscal 2016

Director retired during fiscal 2016 are as follows:

Position as of Retirement	Name	Area of Responsibility and Important Concurrent post as of Retirement	Reason for Retirement	Retirement Date
Director	Katsumi Komaguchi	Vice Chairman and Representative Director of Kyocera Document Solutions Inc.	Expiration of term of office	June 24, 2015
Director	Yasuyuki Yamamoto	In charge of Communication Equipment	Expiration of term of office	June 24, 2015
Director	John S. Rigby	President and Director of Kyocera International Inc.	Resignation	March 21, 2016

(3) Remuneration to Directors and Audit & Supervisory Board Members for Fiscal 2016

	Number of Persons Qualified to Receive Remuneration	Amount of Remuneration (Yen in million)
Directors	12	339
(Outside Directors of 12 Directors above)	(2)	(21)
Audit & Supervisory Board Members	6	83
(Outside Audit & Supervisory Board Members of 6 Audit & Supervisory		
Members above)	<u>(3)</u>	(25)
Total	<u>18</u>	<u>422</u>

Notes:

- 1. The amount of remuneration to Directors does not include salaries for services as employees or Executive Officers for those Directors who serve as such.
- 2. As of the end of fiscal 2016, there were 10 Directors and 6 Audit & Supervisory Board Members, with 2 of the former being an Outside Director and 3 of the latter being Outside Audit & Supervisory Board Members.
- 3. Remuneration to Directors and Audit & Supervisory Board Members was determined by the resolution adopted at the 55th Ordinary General Meeting of Shareholders, which was held on June 25, 2009, as follows:

[Aggregate Amount of Remuneration to Directors]

Basic Remuneration: No more than ¥400 million per year (not including salaries for services as employees or Executive Officers for those Directors who serve as such).

Bonuses to Directors: No more than 0.2% of the Consolidated Net Income* of Kyocera Corporation

for the relevant fiscal year, provided that such amount shall not exceed

¥300 million per year.

[Aggregate Amount of Remuneration to Audit & Supervisory Board Members]

Basic Remuneration: No more than ¥100 million per year.

^{*} Pursuant to a change in U.S. accounting standards, this has been revised to "Net Income Attributable to Shareholders of Kyocera Corporation."

(4) Outside Director and Audit & Supervisory Board Members

- (i) Activities of Outside Director and Audit & Supervisory Board Members During Fiscal 2016
 - (a) Mr. Tadashi Onodera, Outside Director, attended 11 of the 12 meetings of the Board of Directors which were held during fiscal 2016 and expressed his views based on his abundant knowledge and experience as a corporate executive.
 - (b) Mr. Hiroto Mizobata, Outside Director, attended all of the 10 meetings of the Board of Directors which were held after taking office during fiscal 2016 and expressed his views based on his abundant knowledge and experience as a Certified Public Accountant.
 - (c) Mr. Yoshinori Yasuda, Outside Audit & Supervisory Board Member, attended 11 of the 12 meetings of the Board of Directors and all of the 8 meetings of the Audit & Supervisory Board which were held during fiscal 2016 and expressed his views based on his abundant knowledge and experience as a university professor.
 - (d) Mr. Nichimu Inada, Outside Audit & Supervisory Board Member, attended all of the 12 meetings of the Board of Directors and all of the 8 meetings of the Audit & Supervisory Board which were held during fiscal 2016 and expressed his views based on his abundant knowledge and experience as a corporate executive.
 - (e) Mr. Yasunari Koyano, Outside Audit & Supervisory Board Member, attended 11 of the 12 meetings of the Board of Directors and 7 of the 8 meetings of the Audit & Supervisory Board which were held during fiscal 2016 and expressed his views based on his abundant knowledge and experience as an attorney-at-law and corporate executive.
- (ii) Summary of Agreements Regarding the Limitation of Liability

Kyocera Corporation has entered into an agreement with an Outside Director and Audit & Supervisory Board Members regarding the limitation of their liability for damages caused by negligence in the performance of their duties, in accordance with paragraph 1 of Article 427 of the Companies Act and Article 28 and 36 of the Articles of Incorporation of the Company. The amount of liability to which they are subject to, as set under such agreements, is limited to the minimum amount of liability provided under applicable laws and regulations.

4. Accounting Auditor

- (1) Name of Accounting Auditor: PricewaterhouseCoopers Kyoto
- (2) Remuneration and Other Amounts Payable to Accounting Auditor

Remuneration and Other Amounts Payable by Kyocera Corporation to the Accounting Auditor for	
the Services for Fiscal 2016	¥243 million
Total Amount of Cash and Other Financial Benefits Payable by Kyocera Group to the Accounting	
Auditor for the Services for Fiscal 2016	¥529 million

Notes:

- 1. The overseas subsidiaries of Kyocera Corporation are audited by an auditing firm other than that used by Kyocera Corporation as its Accounting Auditor.
- 2. In the audit agreement between Kyocera Corporation and the Accounting Auditor, remuneration is determined without separately indicating amounts payable for auditing under the Companies Act and for auditing under the Financial Instruments and Exchange Law. Accordingly, ¥243 million represents the aggregate remuneration for both of these auditing services.
- 3. Audit & Supervisory board agrees to the fee of Accounting Auditor based on Paragraph 1 of Article 399 of the Companies Act through following measures.

Audit & Supervisory board obtains the necessary materials from Directors, relevant internal company divisions and Accounting Auditor and receives the reports. And Audit & Supervisory board confirms audit content, hours and details and trend of its fee in previous fiscal year, and considers estimates of audit fee in the fiscal year.

(3) Non-Audit-related Service

Kyocera Corporation paid consideration to PricewaterhouseCoopers Kyoto for the advisory service in connection with the documentation of the Conflict Mineral Report to file with the U.S. Securities and Exchange Commission pursuant to the section 1502 of the Dodd-Frank Wall Street Reform and Consumer Protection Act.

(4) Policy Regarding Decision to Terminate or Not to Reappoint Accounting Auditor

In the event that the Audit & Supervisory Board determines that the Accounting Auditor is subject to any of the events provided in Paragraph 1 of Article 340 of the Companies Act, the Audit & Supervisory Board is authorized to terminate the office of such Accounting Auditor, based on the Regulations of the Audit & Supervisory Board. Should anything occur to negatively impact the qualifications or independence of the Accounting Auditor, making it unlikely that such Accounting Auditor will be able to properly perform an audit, the Audit & Supervisory Board shall determine the resolution to be proposed to the General Meeting of Shareholders to terminate or not to reappoint such Accounting Auditor.

5. System and Policy

Kyocera Corporation has adopted through its Board of Directors Meeting the "Kyocera Group Basic Policy for Corporate Governance and Internal Control" as follows:

Kyocera Group Basic Policy for Corporate Governance and Internal Control

Kyocera Group has made "Respect the Divine and Love People" its corporate motto and "to provide opportunities for the material and intellectual growth of all our employees, and through our joint efforts, contribute to the advancement of society and humankind." its management rationale.

Kyocera Group always strives to maintain equity and fairness, and faces all situations with courage and conscience, and it intends to realize transparent systems for corporate governance and internal control.

Under such corporate motto and management rationale, the Board of Directors is implementing a basic policy for corporate governance and internal control as described below.

This statement of basic policy sets forth such basic policy in accordance with Paragraph 5 and item 6 of Paragraph 4 of Article 362 of the Corporation Act, and Paragraphs 1 and 3 of Article 100 of the Execution Rules of the Corporation Act, which require establishment of a system to ensure that conduct of business by the Directors will be in compliance with all applicable laws and regulations and the Articles of Incorporation and to ensure proper conduct of business by Kyocera Corporation (the "Company") and Kyocera Group, as a whole.

I. Corporate Governance

1. Basic Policy for Corporate Governance

The Board of Directors of the Company defines the corporate governance of Kyocera Group to mean "structures to ensure that Directors conducting the business manage the corporations in a fair and correct manner."

The purpose of corporate governance is to maintain soundness and transparency of management and to achieve fair and efficient corporate management, through which the management rationale of Kyocera Group can be realized.

The Board of Directors shall inculcate the "Kyocera Philosophy", which is the basis of the management policy of Kyocera Group, into all Directors and employees working in Kyocera Group, and establish a sound corporate culture. The Board of Directors shall establish proper corporate governance through exercise of the Kyocera Philosophy (Note).

Note: The "Kyocera Philosophy" is a corporate philosophy and life philosophy created through integration of the thoughts of the founder of the Company regarding management and life. The "Kyocera Philosophy" incorporates a wide range of matters relating to basic thoughts on management and methods of undertaking day-to-day work, based on the core criterion of "what is the right thing to do as a human being".

2. System for Corporate Governance

The Board of Directors of the Company determines, pursuant to the basic policy described in 1 above, the below-outlined system for corporate governance of the Company, which is the core company within Kyocera Group, to ensure that the conduct of business by the Directors is in compliance with all applicable laws and regulations and the Articles of Incorporation. The Board of Directors will constantly seek the ideal system for corporate governance and always evolve and develop its existing corporate governance system.

(1) Organs of Corporate Governance

The Board of Directors shall establish a corporate structure in which the Audit & Supervisory Board Members and the Audit & Supervisory Board will serve as organs of corporate governance pursuant to the provisions of the Articles of Incorporation, as approved by the General Meeting of Shareholders of the Company. Directors of the Company shall strictly observe the following, to ensure effective audit by the Audit & Supervisory Board Members and the Audit & Supervisory Board:

(i) Matters relating to employees to facilitate the tasks of Audit & Supervisory Board Members (including matters relating to the independence of such employees from the Directors and matters to the ensure effectiveness of instructions from the Audit & Supervisory Board Members to such employees)

Representative Directors shall establish offices for the Audit & Supervisory Board Members upon their request, and shall cause certain employees, nominated through prior discussion with the Audit & Supervisory Board Members, to work in such offices to assist in the tasks of the Audit & Supervisory Board Members and the Audit & Supervisory Board. Such employees, while still subject to the work rules of the Company, shall be under the instruction and supervision of each of the Audit & Supervisory Board Members, and transfer, treatment (including evaluation) and disciplinary action relating to them shall be made only following discussion with the Audit & Supervisory Board Members.

(ii) System for reporting to the Audit & Supervisory Board Members by Directors and employees and other related parties, and other systems relating to reporting to the Audit & Supervisory Board Members (including the system to ensure that the reporting party shall not be treated adversely due to such report)

In the event that any Director becomes aware of any matter that breaches or may breach any law or regulation or the Articles of Incorporation, or in the event that any Director becomes aware of any matter that may cause substantial damage to Kyocera Group, he or she shall immediately report thereon to the

Audit & Supervisory Board. In addition, in the event that any of the Audit & Supervisory Board Members or the Audit & Supervisory Board requests a report from any Director pursuant to the Regulations of the Audit & Supervisory Board, such Director shall comply with such request.

Representative Directors shall cause the internal audit department to report regularly the status of the internal audit to the Audit & Supervisory Board Members. In addition, upon request from the Audit & Supervisory Board Members, Representative Directors shall cause any specified department(s) to report the status of their conduct of business directly to the Audit & Supervisory Board Members. Representative Directors shall also maintain a "system for internal complaint reporting to the Audit & Supervisory Board", established by the Audit & Supervisory Board, under which all related parties including Directors, employees, suppliers and customers of Kyocera Group may submit complaints directly to the Audit & Supervisory Board.

Representative Directors shall not treat adversely the party who submitted the report to the Audit & Supervisory Board such as transfer or disciplinary action, because of such report.

(iii) Matters relating to the policy for handling of costs and claims which may incur in the course of the execution of the tasks of the Audit & Supervisory Board Members

Representative Directors shall accept request from Audit & Supervisory Board Members for reimbursement of costs in accordance with the Regulations of the Audit & Supervisory Board and shall make payment thereof accordingly.

(iv) Other systems to ensure effective audit by the Audit & Supervisory Board Members

In the event that Representative Directors are requested by any of the Audit & Supervisory Board Members to effectuate any of the following matters, as necessary to establish a system to ensure effective audit by the Audit & Supervisory Board Members, Representative Directors shall comply with such request:

- a. Attendance at important meetings;
- b. Inspection of minutes of important meetings, important approval documents and important agreements, etc.; and
- c. Meetings with Representative Directors to exchange opinions regarding management of the Company in general.

(2) Kyocera Philosophy Education

Representative Directors of the Company shall undertake "Kyocera Philosophy Education" from time to time in order to inculcate the "Kyocera Philosophy" into the Directors (including themselves) and employees of Kyocera Group.

II. Internal Controls

1. Basic Policy for Internal Controls

The Board of Directors of the Company defines the internal controls of Kyocera Group to mean "systems to be established within the corporate organization to achieve management policy and master plans in a fair manner, in order for the Directors undertaking management of the Company to effectuate management policy". The Board of Directors of the Company will establish internal controls through implementation of the "Kyocera Philosophy".

2. System for Internal Controls

Under the policy as described in 1 above, the Board of Directors shall cause Representative Directors to establish the systems described below. In addition, the Board of Directors shall constantly evolve and develop such systems, seeking an ideal system of internal controls.

(1) Management and maintenance of information relating to conduct of business by Directors

Representative Directors shall establish the "Kyocera Disclosure Committee" as a system for making timely and appropriate disclosure of information and for properly maintaining information relating to the conduct of business by the Directors in accordance with applicable laws and regulations and the internal rules of the Company.

(2) Internal Rules and systems relating to management of risk of loss of Kyocera Group, and systems to ensure that conduct of business by all employees of Kyocera Group and Directors of the Company's subsidiaries is in compliance with applicable laws and regulations and the Articles of Incorporation.

Representative Directors shall create a risk management department in order to establish a risk management system for Kyocera Group. Representative Directors shall also establish systems to undertake necessary actions from time to time.

Representative Directors shall establish "Employee Consultation Corners" as an internal complaint reporting system within Kyocera Group, so that employees who become aware of any matter that breaches or may breach laws or regulations or the Articles of Incorporation or other internal rules can report thereon. The Employee Consultation Corners will take appropriate action in respect of reports received thereby, which shall be treated in accordance with the Law for Protection of Reporters in the Public Interest. Besides, Representative Directors shall establish the system to take actions as necessary.

(3) Systems to ensure efficient conduct of business by Directors

Representative Directors shall clearly delegate authority and related responsibility by establishing an Executive Officer system to achieve efficient and effective conduct of business. Representative Directors shall cause the Executive Officers to report the status of their conduct of business to the Board of Directors, etc, and, accordingly, a system shall be maintained under which Representative Directors can verify whether business is conducted efficiently.

(4) Other System to ensure appropriate conduct of business at Kyocera Group

In addition to the matters described in (1) through (3) above, as a system to ensure the appropriate conduct of business at Kyocera Group and for efficient operation of Kyocera Group, Representative Directors shall establish the Kyocera Group Management Committee. Such Committee shall discuss important matters relating to Kyocera Group and receive reports relating thereto. Representative Directors shall also establish departments to support appropriate and efficient execution of business of each of the companies in Kyocera Group, and an internal audit department in order to conduct audits regularly to evaluate the appropriateness of conduct of business at Kyocera Group.

The current status of the preparedness of systems relating to internal control is as follows:

- (i) The "Kyocera Code of Conduct" was established in June 2000.
- (ii) The "Risk Management Division" was established in September 2000 in order to create a thorough system to ensure compliance with laws and regulations and internal rules.
- (iii) The "Kyocera Management Committee", which was renamed the "Kyocera Group Management Committee" in August 2002, was established in January 2001.
- (iv) The "Kyocera Disclosure Committee" was established in April 2003.
- (v) The "Employee Counseling Office" was established in April 2003 as a function of the whistleblower reporting system.
- (vi) The Executive Officer System was introduced in June 2003 to improve management efficiency.
- (vii) The "Global Audit Division," which was reorganized by the merger of "Risk Management Division" and renamed the "Corporate Global Audit Division" later in April 2010, was established in May 2005 to undertake internal audits, and it regularly conducts audits of Kyocera's businesses, and reports the results of such audits to the Directors and Audit & Supervisory Board Members of Kyocera Corporation. It also serves as a mechanism for meeting the requirements of Article 404 of the Sarbanes-Oxley Act of the United States of America.
- (viii) "Kyocera Group Philosophy Committee" was established in May 2013.
- (ix) The functions of risk management were transferred from the Corporate Global Audit Division to the Corporate General Affairs Group (currently Corporate General Affairs Human Resources Group). The "Risk Management Department" was established within the Group in January 2014 in order to restructure the risk management system.

(Outline of operational Status of Corporate Governance and Internal Controls)

Corporate Governance and Internal Controls of the Company operate appropriately as mentioned below.

- Audit & Supervisory Board was held 8 times in fiscal 2016. Audit was conducted premeditatedly based on Audit policy and plan resolved in July 2015. In addition, Audit & Supervisory Board members talk annually with Representative Directors about whole management. Independence of employees who support accomplishing Audit & Supervisory Board Member's duties is maintained according to basic policy. Expenses of Audit & supervisory members are capitalized according to audit plan based on the Regulations of the Audit & Supervisory Board. In addition there was no expense out of the plan in fiscal 2016.
- The Corporate Global Audit Division, charged in internal audit, reported audit result 10 times to Audit & Supervisory Board Members in fiscal 2016. Report to Audit & Supervisory Board was carried out appropriately, because information needed by Audit & Supervisory Board Members is offered according to request of report about business execution from Audit & Supervisory Board Members.
- By "Kyocera whistleblower system" the personal information of reporter is handled as a secret matter and disadvantageous treatment to persons who made report is not considered.
- The "Kyocera Disclosure Committee", held 5 times in fiscal 2016, disclosed information timely and appropriately and evaluation results are reported by chairperson of this committee to Representative Director. Information relating to the exercise of Director's office, for example minutes of Board of Director, minutes of Kyocera Group Management committee and Ringi approval, are preserved appropriately in compliance with applicable laws and internal regulations.
- Board of Director, held 12 times in fiscal 2016, has 10 Directors including 2 Outside Directors. Board of Director made decision of important matters at Kyocera Group and controlled the business execution. In addition, business is more effective and appropriately executed because of Executive Officer System.
- "Kyocera Group Management Committee", held 20 times in fiscal 2016, evaluated important matters at Kyocera Group or received the report. In addition, indirect department supported each subsidiaries to work appropriately and effectively.
- "Kyocera Group Philosophy Committee" was held 2 times in fiscal 2016. This committee established the policy of Philosophy Education and work on Philosophy permeation activity waited on work floor in domestic and work on Philosophy education depending on each local situation and business condition in overseas.
- Risk Management Department makes a report system that serious matter occurred in Kyocera Group is reported to Representative Directors.
- In Kyocera Corporation and each Kyocera group Company the Employee Counseling Office was established. It meets appropriately to matters reported.
- Compliance Audit is practiced by Corporate Global Audit Division. In addition, compliance education is also practice by appropriate division for example about antitrust laws and prevention of the insider trade.

Consolidated Balance Sheets

	(Yen in millions)					
	Marc	March 31, Incre			March 31, Incr	
	2015	2016	(Decrease)			
Current assets:						
Cash and cash equivalents	¥ 351,363	¥ 374,020	¥ 22,657			
Short-term investments in debt and equity securities	95,237	101,566	6,329			
Other short-term investments	184,358	213,613	29,255			
Trade notes receivables	19,130	22,832	3,702			
Trade accounts receivables	299,412	266,462	(32,950)			
Less allowances for doubtful accounts and sales returns	(5,378)	(5,278)	100			
Inventories	354,499	327,875	(26,624)			
Other current assets	158,926	133,671	(25,255)			
Total current assets	1,457,547	1,434,761	(22,786)			
Non-current assets: Investments and advances:						
Long-term investments in debt and equity securities	1,051,638	1,131,403	79,765 *1			
Other long-term investments	20,402	20,130	(272)			
Total investments and advances	1,072,040	1,151,533	79,493			
Property, plant and equipment:						
Land	59,590	59,914	324			
Buildings	350,354	344,087	(6,267)			
Machinery and equipment	846,391	841,895	(4,496)			
Construction in progress	11,015	18,314	7,299			
Less accumulated depreciation	(1,005,859)	(999,723)	6,136			
Total property, plant and equipment	261,491	264,487	2,996			
Goodwill	102,167	102,599	432			
Intangible assets	56,615	59,106	2,491			
Other assets	71,324	82,563	11,239			
Total non-current assets	1,563,637	1,660,288	96,651			
Total assets	¥ 3,021,184	¥3,095,049	¥ 73,865			

Remark:

Note: The consolidated balance sheets and the consolidated statements of income for the year ended March 31, 2015, indications of increase (decrease) of amounts and remarks are presented solely for reference.

^{*1} Long-term investments in debt and equity securities increased due mainly to increases in the market value of equity securities.

	(Yen in millions)			
	Marc	Increase		
	2015	2016	(Decrease)	
Current liabilities:				
Short-term borrowings	¥ 4,129	¥ 5,119	¥ 990	
Current portion of long-term debt	9,441	9,516	75	
Trade notes and accounts payable	119,654	115,644	(4,010)	
Other notes and accounts payable	59,613	82,758	23,145	
Accrued payroll and bonus	59,454	59,959	505	
Accrued income taxes	17,316	22,847	5,531	
Other accrued liabilities	53,305	43,525	(9,780)	
Other current liabilities	33,339	28,464	(4,875)	
Total current liabilities	356,251	367,832	11,581	
Non-current liabilities:				
Long-term debt	17,881	18,115	234	
Accrued pension and severance liabilities	34,764	46,101	11,337	
Deferred income taxes	292,454	271,220	(21,234)	
Other non-current liabilities	16,211	18,019	1,808	
Total non-current liabilities	361,310	353,455	(7,855)	
Total liabilities	717,561	721,287	3,726	
Kyocera Corporation shareholders' equity:				
Common stock	115,703	115,703	_	
Additional paid-in capital	162,695	162,844	149	
Retained earnings	1,502,310	1,571,002	68,692 *1	
Accumulated other comprehensive income	469,673	469,803	130	
Common stock in treasury, at cost	(35,062)	(35,088)	(26)	
Total Kyocera Corporation shareholders' equity	2,215,319	2,284,264	68,945	
Noncontrolling interests	88,304	89,498	1,194	
Total equity	2,303,623	2,373,762	70,139	
Total liabilities and equity	¥3,021,184	¥3,095,049	¥ 73,865	

Remark:

^{*1} Retained earnings in fiscal 2016 increased compared with fiscal 2015 due mainly to the recording of Net income in fiscal 2016.

Consolidated Statements of Income

	(Yen in millions)			
	Years ended	l March 31,	Increase	
	2015	2016	(Decrease)	
Net sales	¥1,526,536	¥1,479,627	¥(46,909)	
Cost of sales	1,137,137	1,093,467	(43,670)	
Gross profit	389,399	386,160	(3,239)	
Selling, general and administrative expenses	277,515	279,361	1,846	
Loss on impairment of goodwill	18,456	14,143	(4,313)	
Profit from operations	93,428	92,656	(772)	
Interest and dividend income	22,783	28,609	5,826	
Interest expense	(1,718)	(1,814)	(96)	
Foreign currency transaction gains, net	4,499	3,820	(679)	
Gains on sales of securities, net	505	20,600	20,095 *1	
Other, net	2,365	1,712	(653)	
Total other income (expenses)	28,434	52,927	24,493	
Income before income taxes	121,862	145,583	23,721	
Income taxes	(3,441)	31,392	34,833 *2	
Net income	125,303	114,191	(11,112)	
Net income attributable to noncontrolling interests	(9,428)	(5,144)	4,284	
Net income attributable to shareholders of				
Kyocera Corporation	¥ 115,875	¥ 109,047	¥ (6,828)	

Remarks:

^{*1} Gains on sales of securities, net in fiscal 2016 increased compared with fiscal 2015 due mainly to the partial sale of securities in fiscal 2016.

^{*2} Income taxes in fiscal 2016 increased compared with fiscal 2015 due mainly to the fact that reversal income taxes in fiscal 2016 decreased compared with fiscal 2015 from the revision of the tax system in Japan.

Consolidated Statement of Equity (April 1, 2015 to March 31, 2016)

			(Ye	en in millions an	d shares in	thousands)		
(Number of shares outstanding)	Common Stock	Additional Paid-in Capital		Accumulated Other Comprehensive Income	Treasury Stock	Kyocera Corporation Shareholders' Equity	Noncontrolling Interests	Total Equity
Balance, March 31, 2015								
(366,861)	¥115,703	¥162,695	¥1,502,310	¥469,673	¥(35,062)	¥2,215,319	¥88,304	¥2,303,623
Comprehensive income:								
Net income			109,047			109,047	5,144	114,191
Change in net unrealized gains on securities				49,349		49,349	(144)	49,205
losses on derivative financial instruments				(116)		(116)	0	(116)
Change in pension adjustments				(14,177)		(14,177)	208	(13,969)
translation adjustments				(34,920)		(34,920)	(4,422)	(39,342)
Total comprehensive income						109,183	786	109,969
Cash dividends paid to Kyocera Corporation's shareholders			(40,355)		(40,355)		(40,355)
Cash dividends paid to noncontrolling interests							(3,629)	(3,629)
Purchase of treasury stock (4)					(27)	(27)		(27)
Reissuance of treasury stock (0)		0			1	1		1
Stock option plan of subsidiaries		125				125	48	173
Other	·	24		(6)		18	3,989	4,007
Balance, March 31, 2016								
(366,857)	¥115,703	¥162,844	¥1,571,002	¥469,803	¥(35,088)	¥2,284,264	¥89,498	¥2,373,762

Consolidated Cash Flows (For Reference Only)

	(Yen in millions)	
	Years ended	d March 31,
	2015	2016
Cash flow from operating activities	¥130,767	¥ 194,040
Cash flow from investing activities	(93,608)	(106,809)
Cash flow from financing activities	(39,992)	(50,608)
Effect of exchange rate changes on cash and cash equivalents	19,022	(13,966)
Net increase in cash and cash equivalents	16,189	22,657
Cash and cash equivalents at the beginning of the year	335,174	351,363
Cash and cash equivalents at the end of the year	¥351,363	¥ 374,020

Balance Sheets

		(Yen in millions)		
		Marc	h 3	1,
		2015		2016
Current assets:				
Cash and bank deposits	¥	177,734	¥	262,250
Trade notes receivable		3,907		4,441
Trade accounts receivable		177,957		154,346
Marketable securities		109,608		101,579
Finished goods and merchandise		19,839		31,196
Work in process		30,612		34,976
Raw materials and supplies		56,527		30,875
Prepaid expenses		217		164
Deferred income taxes		16,912		16,495
Other		111,148		104,440
Allowances for doubtful accounts		(233)		(182)
Total current assets	_	704,228	_	740,580
Non-current assets:	_	,===	_	,
Tangible fixed assets:				
Buildings		26,276		24,188
		1,584		1,469
Structures		23,335		27,201
Vehicles		35		35
Tools, furniture and fixtures		17,706		18,409
Land		35,087		34,412
Leased assets		935		808
		1,459		2,486
Construction in progress	_		_	
Total tangible fixed assets	_	106,417	_	109,008
Intangible assets:				
Software		496		425
Leased assets		4		7
Goodwill		242		_
Other		1,487		5,166
Total intangible assets		2,229		5,598
Investments and other assets:	_		_	
Investments in securities	1	1,044,332	1	.133,002
Investments in subsidiaries and affiliates	1	303,038	1	293,714
Investments in subsidiaries and affiliates other than equity securities		58,099		60,297
Long-term loans		21,927		36,758
Other		11,277		11,503
Allowances for doubtful accounts		(231)		(237)
Total investments and other assets		1,438,442		,535,037
	_		_	
Total non-current assets	_	1,547,088	_	,649,643
Total assets	¥2	2,251,316	¥2	2,390,223

Note: The balance sheets and statements of income for the year ended March 31, 2015 are presented solely for reference.

	(Yen in millions)			ons)
		March 31,		
	20)15		2016
Current liabilities:				
Trade accounts payable	¥ 5	1,653	¥	51,472
Short-term borrowing		8,050	-	57,300
Lease obligations	•	184		159
Other payables	3	34.062		56,586
Accrued expenses		3,505		14.256
Income taxes payables		4,915		9,772
Advance received		174		132
Deposits received		2,660		3,684
Accrued bonuses		3,981		14,079
Accrued bonuses for directors		224		218
Product warranty reserves		1.285		811
Allowances for sales returns		221		276
Other		1,624		253
		<u> </u>		
Total current liabilities	1/	2,538		208,998
Non-current liabilities:				
Lease obligations		845		734
Deferred income taxes	28	34,571		287,346
Product warranty reserves		1,605		1,368
Other		502		895
Total non-current liabilities	28	37,523		290,343
Total liabilities	46	60,061		499,341
Net assets:				
Shareholders' equity:		5 500		115 500
Common stock	11	5,703		115,703
Capital surplus:	10			100 555
Additional paid-in capital	19	2,555		192,555
Other capital surplus		1		1
Total capital surplus	19	2,556		192,556
Retained earnings:				
Legal reserves		7,207		17,207
Other retained earnings:	86	60,994		894,680
Reserve for special depreciation		1,586		1,382
General reserve		1,137		818,137
Unappropriated retained earnings	6	58,271		75,161
Total retained earnings	87	8,201		911,887
Common stock in treasury, at cost		35,062)		(35,088)
Total sharshalders' aguitty	1.15	1 200	1	195.059
Total shareholders' equity	1,13	51,398	1,	185,058
Net unrealized gains on other securities	62	9,857		705,824
Total net assets	1,79	01,255	1,	890,882
Total liabilities and net assets	¥2,25	1,316	¥2,	390,223

Statements of Income

	(Yen in millions)	
	Years ended	l March 31,
	2015	2016
Net sales	¥634,984	¥592,979
Cost of sales	549,219	495,496
Gross profit	85,765	97,483
Selling, general and administrative expenses	63,795	69,336
Profit from operations	21,970	28,147
Non-operating income:		
Interest and dividend income	56,934	61,473
Other	5,001	8,415
Total non-operating income	61,935	69,888
Non-operating expenses:		
Interest expense	127	537
Other	1,187	2,900
Total non-operating expenses	1,314	3,437
Recurring profit	82,591	94,598
Non-recurring gain:		
Gain on sale of tangible fixed assets	226	363
Gain on sale of investment securities	11	25,387
Other	1	1
Total non-recurring gain	238	25,751
Non-recurring loss:		
Loss on sale and disposal of tangible fixed assets	593	382
Loss on impairment of investment in a subsidiary	_	24,206
Other	232	162
Total non-recurring loss	825	24,750
Income before income taxes	82,004	95,599
Income taxes – current	14,455	19,752
Income taxes – deferred	(132)	1,806
Net income	¥ 67,681	¥ 74,041

Statement of Changes in Net Assets (April 1, 2015 to March 31, 2016)

						(Yen in	millions)
			Sh	areholders' eq	uity		
			Capital surplu	ıs		Retained	earnings
							ned earnings
	Common stock	Additional paid-in capital	Other capital surplus	Total capital surplus	Legal reserves	Reserve for special depreciation	General reserve
Balance, March 31, 2015 Changes in net assets Reversal of reserve for special	¥115,703	¥192,555	¥1	¥192,556	¥17,207	¥1,586	¥791,137
depreciation						(204)	27,000
Purchase of treasury stock Retirement of treasury stock Net change in items other than shareholders' equity			0	0			
Total changes in net assets		_	0	0	_	(204)	27,000
Balance, March 31, 2016	¥115,703	¥192,555	¥1	¥192,556	¥17,207	¥1,382	¥818,137
_		Shareholde	rs' equity		appreci	rence of iation and version	
_	Retained ear	rnings					
_	Other retained earnings Jnappropriated retained	Total retained	Common stock in treasury, at	Total Shareholders	gains on	Total difference of appreciation and	Total net
_	earnings	earnings	cost	equity	securities	conversion	assets
Balance, March 31, 2015 Changes in net assets Reversal of reserve for special	¥ 68,271	¥878,201	¥(35,062)	¥1,151,398	¥639,857	¥639,857	¥1,791,255
depreciation	204	_		_			_
General reserve	(27,000)	_		_			_
Dividends	(40,355)	(40,355)		(40,355))		(40,355)
Net income	74,041	74,041		74,041			74,041
Purchase of treasury stock			(27)	(27))		(27)
Retirement of treasury stock Net change in items other than shareholders' equity			1	1	65,967	65,967	65,967
Total changes in net assets	6,890	33,686	(26)	33,660	65,967	65,967	99,627
Balance, March 31, 2016	¥ 75,161	¥911,887	¥(35,088)	¥1,185,058		¥705,824	¥1,890,882

Copy of Audit Report of Accounting Auditors on Consolidated Financial Statements

Independent Auditors' Report (English Translation)

May 23, 2016

To the Board of Directors of Kyocera Corporation

PricewaterhouseCoopers Kyoto

Yukihiro Matsunaga, CPA [Seal] Engagement Partner Keiichiro Kagi, CPA [Seal] Engagement Partner Yoshitaka Yamada, CPA [Seal] Engagement Partner

We have audited, pursuant to paragraph 4 of Article 444 of the Companies Act of Japan, the consolidated financial statements, which consist of the consolidated balance sheet, the consolidated statement of income, the consolidated statement of equity and the notes to the consolidated financial statements, of Kyocera Corporation (hereinafter referred to as the "Company") for the fiscal year from April 1, 2015 to March 31, 2016.

Management's Responsibility for the Consolidated Financial Statements

Management is responsible for the preparation of consolidated financial statements that give a true and fair view in accordance with accounting principles generally accepted in the United States of America pursuant to the provisions of paragraph 1 of Article 120 that is applied mutatis mutandis in paragraph 3 of Article 120-3 of the Corporate Calculation Rules of Japan. This responsibility includes implementing and maintaining internal controls deemed necessary by management for the preparation and fair presentation of consolidated financial statements that are free from material misstatement, whether due to fraud or error.

Auditor's Responsibility

Our responsibility is to express an opinion on these consolidated financial statements based on our audit. We conducted our audit in accordance with auditing standards generally accepted in Japan. These standards require that we plan and perform the audit to obtain reasonable assurance as to whether the consolidated financial statements are free from material misstatement.

An audit involves performing procedures to obtain audit evidence about the amounts and disclosures in the consolidated financial statements. The procedures selected depend on the auditor's judgment, including assessment of the risk of material misstatement in the consolidated financial statements, whether due to fraud or error. In making such risk assessment, the auditor considers the Company's internal controls relevant to the preparation of consolidated financial statements that give a true and fair view in order to design audit procedures that are appropriate in the circumstances, but not for the purpose of expressing an opinion on the effectiveness of the Company's internal controls. An audit also includes evaluating the appropriateness of the accounting policies used and the reasonableness of accounting estimates made by management, as well as evaluating the overall presentation of the consolidated financial statements.

We believe that the audit evidence we have obtained provides a reasonable basis for our opinion.

Opinion

In our opinion, the consolidated financial statements present fairly, in all material respects, the consolidated financial position of the Company and its subsidiaries as of March 31, 2016 and the consolidated results for the year then ended in conformity with accounting principles generally accepted in the United States of America pursuant to the provisions of paragraph 1 of Article 120 that is applied mutatis mutandis in paragraph 3 of Article 120-3 of the Corporate Calculation Rules of Japan.

Other Matters

We have no interest in or relationship with the Company which is required to be disclosed pursuant to the provisions of the Certified Public Accountants Law of Japan.

Copy of Audit Report of Accounting Auditors

Independent Auditors' Report (English Translation)

May 23, 2016

To the Board of Directors of Kyocera Corporation

PricewaterhouseCoopers Kyoto

Yukihiro Matsunaga, CPA [Seal] Engagement Partner Keiichiro Kagi, CPA [Seal] Engagement Partner Yoshitaka Yamada, CPA [Seal] Engagement Partner

We have audited, pursuant to paragraph 2-1 of Article 436 of the Companies Act of Japan, the financial statements, which consist of the balance sheet, the statement of income, the statement of changes in net assets, the notes to the financial statements and the supplementary schedules thereto, of Kyocera Corporation (hereinafter referred to as the "Company") for its 62nd fiscal year from April 1, 2015 to March 31, 2016.

Management's Responsibility for the Financial Statements

Management is responsible for the preparation of financial statements and supplementary schedules thereof that give a true and fair view in accordance with accounting principles generally accepted in Japan. This responsibility includes implementing and maintaining internal controls deemed necessary by management for the preparation and fair presentation of financial statements and supplementary schedules thereto that are free from material misstatement, whether due to fraud or error.

Auditor's Responsibility

Our responsibility is to express an opinion on these financial statements and supplementary schedules based on our audit. We conducted our audit in accordance with auditing standards generally accepted in Japan. These standards require that we plan and perform the audit to obtain reasonable assurance about whether the financial statements and supplementary schedules thereof are free from material misstatement.

An audit involves performing procedures to obtain audit evidence about the amounts and disclosures in the financial statements and supplementary schedules thereto. The procedures selected depend on the auditor's judgment, including assessment of the risk of material misstatement in the financial statements and supplementary schedules thereto, whether due to fraud or error. In making such risk assessment, the auditor considers the Company's internal controls relevant to the preparation of financial statements and supplementary schedules thereto that give a true and fair view in order to design audit procedures that are appropriate in the circumstances, but not for the purpose of expressing an opinion on the effectiveness of the Company's internal controls. An audit also includes evaluating the appropriateness of the accounting policies used and the reasonableness of accounting estimates made by management, as well as evaluating the overall presentation of the financial statements and supplementary schedules thereof.

We believe that the audit evidence we have obtained provides a reasonable basis for our opinion.

Opinion

In our opinion, the financial statements and supplementary schedules thereto present fairly, in all material respects, the financial position of the Company as of March 31, 2016 and the results for the year then ended in conformity with accounting principles generally accepted in Japan.

Other Matters

We have no interest in or relationship with the Company which is required to be disclosed pursuant to the provisions of the Certified Public Accountants Law of Japan.

Copy of Audit Report of Audit & Supervisory Board

Audit Report (English Translation)

The Audit & Supervisory Board (hereinafter referred to as "the Board"), based on audit reports prepared by each Audit & Supervisory Board Member (hereinafter referred to as "Board Member") related to the execution of duties of Directors during the 62nd fiscal year from April 1, 2015 to March 31, 2016, hereby reports its results of audit after deliberations, as the unanimous opinion of all Board Members, as follows:

- 1. Methods and Details of Audit by Individual Board Members and by the Board
- (1) The Board established auditing policies, auditing plans and role sharing for the fiscal year and received audit reports from each Board Member on the execution of his auditing activities and the result thereof. In addition, it received reports on the execution of duties from Directors, etc. and from the Accounting Auditors, and, when necessary, requested their explanations regarding such reports.
- (2) In accordance with the auditing standards for Board Members set by the Board, each Board Member communicated with Directors, the Corporate Global Audit Division, etc. of the internal audit department and employees of Kyocera Corporation (hereinafter referred to as the "Company") and endeavored to gather information and create an improved environment for auditing, according to the auditing policies, auditing plans and role sharing for the fiscal year, and conducted the audit by the following methods.
 - (i) Board Members attended the meetings of the Board of Directors and other important meetings, received reports from Directors, the Corporate Global Audit Division and employees of the Company on business execution, and, when necessary, requested their explanations regarding those reports. Board Members also inspected documents related to important decisions and examined operations and assets at the Company's head office, plants, major operational establishments, etc. In addition, Board Members had regular meetings with the Chairman of the Board and Representative Director and the President and Representative Director of the Company and exchanged opinions and information on issues, etc. with respect to auditing. With respect to subsidiaries, Board Members not only visited and examined subsidiaries based on the auditing plans, but also received reports on auditing condition of subsidiaries from their Board Members, etc. at the regular meetings with them, and facilitated communications and exchanged information with Directors of them too, and, when necessary, attended important meetings, received reports on business, requested explanations and expressed opinions.
 - (ii) Board Members received reports on the status of maintenance and operations from Directors, the Corporate Global Audit Division and Board Members of subsidiaries, etc., and, when necessary, requested their explanations and expressed opinions regarding the content of the resolution of the Board of Directors with respect to the development and maintenance of a system to ensure that the execution of duties by Directors as described in the business report shall be in compliance with laws and regulations and with the Company's Articles of Incorporation and other systems required by paragraphs 1 and 3 of Article 100 of the Ordinance for Enforcement of the Companies Act as being necessary for ensuring the appropriateness of operations of the corporate group consisting of the Company and its consolidated subsidiaries, and the systems (internal control systems) established under such resolution. With respect to the internal control systems regarding financial reporting, Board Members received reports on the evaluation of such internal control systems and the auditing condition from Directors, the Corporate Global Audit Division and from PricewaterhouseCoopers Kyoto, and, when necessary, requested their explanations regarding those reports.
 - (iii) Board Members monitored and examined whether the Accounting Auditors maintained their independence and performed their audits in an appropriate manner, and received reports from the Accounting Auditors on the execution of their duties and, when necessary, requested their explanations regarding those reports. Board Members also received notification from the Accounting Auditors that they have taken steps to improve the "system for ensuring appropriate execution of their duties"

(matters set forth in the items of Article 131 of the Ordinance on Accounting of Companies) in compliance with the "Quality Control Standards Relating to Auditing" (adopted by the Business Accounting Council on October 28, 2005), etc. and, when necessary, requested their explanations regarding such notification.

Based on the foregoing methods, Board Members reviewed the business report and supplementary schedule thereto, the financial statements (balance sheet, statement of income, statement of changes in net assets and notes to financial statements) and supplementary schedules thereto as well as consolidated financial statements (consolidated balance sheet, consolidated statement of income, consolidated statement of equity and notes to consolidated financial statements) for the fiscal year.

2. Results of Audit

- (1) Result of the Audit of the Business Report, etc.
 - (i) The business report and the supplementary schedules thereto fairly present the condition of the Company in accordance with Japanese laws and regulations and the Articles of Incorporation of the Company.
 - (ii) There has been neither unfair conduct nor any material violation of Japanese law or regulation or the Articles of Incorporation of the Company in connection with the execution of duties of the Directors.
 - (iii) The content of the resolution by the Board of Directors regarding internal control systems is due and proper. Furthermore, nothing has arisen that requires comment on the description in the business report and the Directors' execution with respect to the internal control systems, including financial reporting.
- (2) Result of the Audit of Financial Statements and Supplementary Schedules Thereto The methods and results of the audit by the Accounting Auditors, PricewaterhouseCoopers Kyoto are due and proper.
- (3) Result of the Audit of Consolidated Financial Statements

The methods and results of the audit by the Accounting Auditors, PricewaterhouseCoopers Kyoto are due and proper.

May 26, 2016

Audit & Supervisory Board, Kyocera Corporation

Yoshihiro Kano [Seal]

Full-time Audit & Supervisory Board Member

Kouji Mae [Seal]

Full-time Audit & Supervisory Board Member

Osamu Nishieda [Seal]

Audit & Supervisory Board Member

Yoshinori Yasuda [Seal]

Audit & Supervisory Board Member

Nichimu Inada [Seal]

Audit & Supervisory Board Member

Yasunari Koyano [Seal]

Audit & Supervisory Board Member

Note: Messrs. Yoshinori Yasuda, Nichimu Inada and Yasunari Koyano are Outside Audit & Supervisory Board Members as specified in Item 16 of Article 2 and Paragraph 3 of Article 335 of the Companies Act.