

April 27, 2021

# Financial Presentation

(Year Ended March 31, 2021)

Hideo Tanimoto President and Representative Director

This is an English translation of the Japanese original. This translation is prepared for the reference and convenience solely for those who do not use Japanese. In the event of any discrepancy between this translation and the Japanese original, the latter shall prevail.



1. Financial Results for the Year Ended March 31, 2021



# Financial Results for the Year Ended March 31, 2021

(Unit: Yen in millions)

	For t	Chan	Change			
	2020		202	2021		ige
	Amount	% to sales revenue	Amount	% to sales revenue	Amount	%
Sales revenue	1,599,053	100.0%	1,526,897	100.0%	-72,156	-4.5%
Operating profit	100,193	6.3%	70,644	4.6%	-29,549	-29.5%
Profit before income taxes	148,826	9.3%	117,559	7.7%	-31,267	-21.0%
Profit attributable to owners of the parent	107,721	6.7%	90,214	5.9%	-17,507	-16.3%
EPS (Basic-yen)	297.36	_	248.91	_	-48.45	_
Capital expenditures	106,003	6.6%	117,106	7.7%	11,103	10.5%
Depreciation charge of property, plant and equipment	62,413	3.9%	73,811	4.8%	11,398	18.3%
R&D expenses	79,241	5.0%	75,457	4.9%	-3,784	-4.8%
Average US\$	109 yen		1	06 yen		
exchange rate Euro		121 yen		24 yen		

(Reference) Foreign currency fluctuation effect on sales revenue and profit before income taxes for the year ended March 31, 2021 compared with the previous fiscal year.

Sales revenue: Approx. -9 billion yen (No significant effect on profit)



# Sales Revenue by Reporting Segment for the Year Ended March 31, 2021

(Unit: Yen in millions)

	For t	Changa				
	2020		2021		Change	
	Amount	% of sales revenue	Amount	% of sales revenue	Amount	%
Industrial & Automotive Components Group	341,093	21.3%	359,044	23.5%	17,951	5.3%
Semiconductor Components Group	247,228	15.5%	263,595	17.3%	16,367	6.6%
Electronic Devices Group	324,113	20.3%	305,170	20.0%	-18,943	-5.8%
Total Components Business	912,434	57.1%	927,809	60.8%	15,375	1.7%
Communications Group	* 270,818	17.0%	232,739	15.2%	-38,079	-14.1%
Document Solutions Group	359,915	22.5%	316,226	20.7%	-43,689	-12.1%
Life & Environment Group	* 73,747	4.6%	63,898	4.2%	-9,849	-13.4%
Total Equipment & Systems Business	704,480	44.1%	612,863	40.1%	-91,617	-13.0%
Others	16,737	1.0%	18,169	1.2%	1,432	8.6%
Adjustments and eliminations	* -34,598	-2.2%	-31,944	-2.1%	2,654	_
Sales revenue	1,599,053	100.0%	1,526,897	100.0%	-72,156	-4.5%

<sup>\*\*</sup>On April 1, 2020, a domestic subsidiary, Kyocera Communication Systems Co., Ltd., which is included in "Communications Group," absorbed and merged with a domestic subsidiary Kyocera Solar Corporation, which was included in "Life & Environment Group." As a result, "For the year ended March 31, 2020" in the above table is presented in the reporting segment after the merger.



# Business Profit by Reporting Segment for the Year Ended March 31, 2021

(Unit: Yen in millions)

	For the year ended March 31,				Change	
	2020		2021		Change	
	Amount	% to sales revenue	Amount	% to sales revenue	Amount	%
Industrial & Automotive Components Group	15,813	4.6%	18,142	5.1%	2,329	14.7%
Semiconductor Components Group	30,511	12.3%	28,260	10.7%	-2,251	-7.4%
Electronic Devices Group	31,744	9.8%	25,268	8.3%	-6,476	-20.4%
Total Components Business	78,068	8.6%	71,670	7.7%	-6,398	-8.2%
Communications Group	* 11,259	4.2%	14,597	6.3%	3,338	29.6%
Document Solutions Group	34,489	9.6%	28,759	9.1%	-5,730	-16.6%
Life & Environment Group	* -10,965	_	-23,952		-12,987	_
Total Equipment & Systems Business	34,783	4.9%	19,404	3.2%	-15,379	-44.2%
Others	-4,484	_	-3,102		1,382	_
Total business profit	108,367	6.8%	87,972	5.8%	-20,395	-18.8%
Corporate and others	* 40,459	_	29,587	_	-10,872	-26.9%
Profit before income taxes	148,826	9.3%	117,559	7.7%	-31,267	-21.0%

<sup>\*\*</sup>On April 1, 2020, a domestic subsidiary, Kyocera Communication Systems Co., Ltd., which is included in "Communications Group," absorbed and merged with a domestic subsidiary Kyocera Solar Corporation, which was included in "Life & Environment Group." As a result, "For the year ended March 31, 2020" in the above table is presented in the reporting segment after the merger.



## Summary of Financial Results for the Year Ended March 31, 2021

# Despite the impact of COVID-19 infection, active investments for growth centered on the Components Business were continued

# Components Business (Increase in sales revenue and decrease in profits)

- (1) Demand was sluggish until Q1 but has been on a recovery track since Q2
- (2) Increased demand for semiconductor and 5G-related components
  - Fine ceramic components for semiconductor processing equipment (Industrial & Automotive Components Group)
  - Ceramic packages for use in 5G capable devices (Semiconductor Components Group)
- (3) Increase in depreciation expenses of approximately 10 billion yen

Continued active investments in anticipation of an increase in medium-term demand

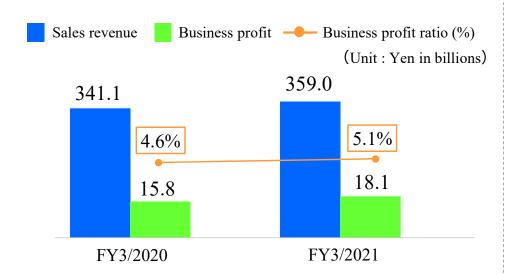
# Equipment & Systems Business (Decreases in sales revenue and profits)

- (1) Demand decreased for mobile phone handsets and office equipment
- (2) An impairment loss of 11.5 billion yen was recorded in the smart energy business
- (3) Due to cost reduction efforts, profits increased in the Communications Group and profit margin maintained at virtually the same level as in the previous fiscal year in the Document Solutions Group



# Financial Results for FY3/2021 by Reporting Segment (1)

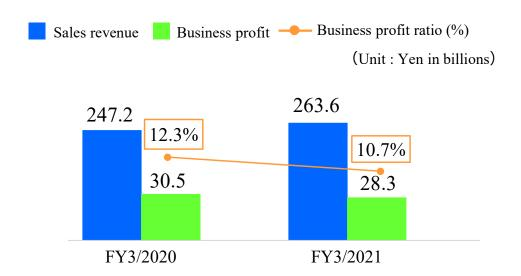
#### Industrial & Automotive Components Group



#### <Major reasons for change>

- Increased sales in pneumatic/power tools due to the contribution of M&A and components for semiconductor processing equipment
- Despite the impact of higher depreciation charge, business profit rose due to increased sales and cost reduction efforts

#### Semiconductor Components Group



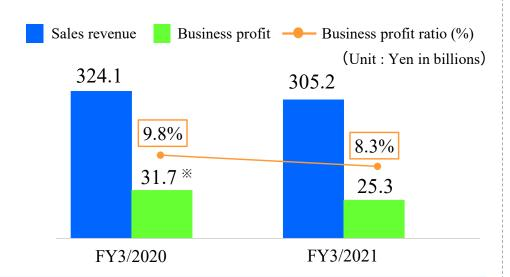
#### <Major reasons for change>

- Demand for ceramic packages for use in 5G capable smartphones increased
- Business profit decreased due to increase in costs particularly in depreciation charge



# Financial Results for FY3/2021 by Reporting Segment (2)

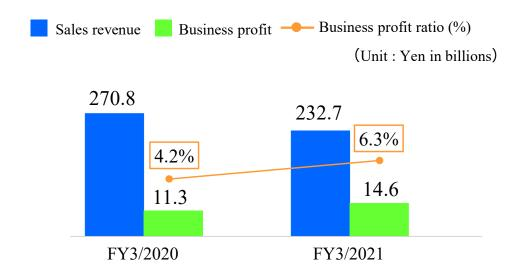
### **Electronic Devices Group**



#### <Major reasons for change>

- Demand increased for ceramic capacitors, crystal devices and SAW devices for 5G capable smartphones
- Sales of AVX Corporation and of printing devices decreased due to lower demand in industrial markets
- Profits decreased due to a decline in sales revenue and an increase in depreciation charge

## Communications Group



#### <Major reasons for change>

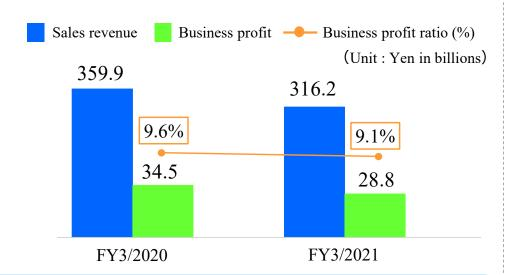
- Decrease in the number of mobile phone handsets sold in the telecommunications equipment business
- Decreased sales of the engineering business in the information system and telecommunication services business
- Business profit increased as a result of cost reduction efforts

Costs related to litigation of approximately 10 billion yen was recorded at AVX Corporation



# Financial Results for FY3/2021 by Reporting Segment (3)

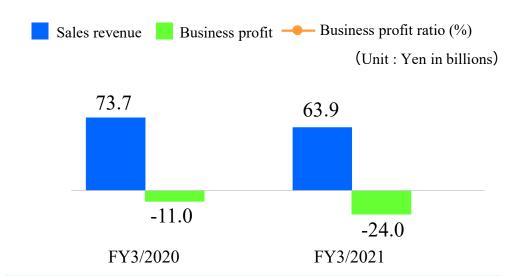
#### **Document Solutions Group**



#### <Major reasons for change>

- Although demand has been in a recovery trend after bottoming out in Q1 FY3/2021, it has not reached the level of FY3/2020 and demand for printers, MFPs and consumables decreased
- Business profit margin remained at virtually the same level thanks to productivity improvements and cost reduction efforts

### Life & Environment Group



#### <Major reasons for change>

- Decreased sales of solar power generation systems in the smart energy business
- Recorded an impairment loss of 11.5 billion yen relating to machinery, equipment and goodwill as well as intangible assets in the smart energy business in FY3/2021



2. Change of Business Segment



# Change of Business Segment

#### FY3/2018 to FY3/2021

Business segment	Major businesses and subsidiaries				
	Fine Ceramic Components				
	Automotive Components				
Industrial & Automotive Components Group	Liquid Crystal Displays				
Components Group	Industrial Tools				
	Optical Components				
Semiconductor	Ceramic Packages				
Components Group	Organic Packages and Boards				
	Electronic Components				
Electronic Devices Group	AVX Corporation				
	Printing Devices				
	Telecommunications Equipment				
Communications Group	Information systems and				
	Telecommunication Services (KCCS <sup>**1</sup> )				
Document Solutions Group	Information Equipment (KDC <sup>**2</sup> )				
	Smart Energy Business				
Life & Environment Group	Medical Devices				
	Jewelry and Applied Ceramic Related Products				

 $<sup>\</sup>times$ 1 Kyocera Communication Systems Co., Ltd.

#### FY3/2022 onward

	·			
Business segment	Major businesses and subsidiaries			
	Industrial & Automotive Components Unit			
	Fine Ceramic Components			
	Automotive Components			
	Optical Components			
<b>Core Components</b>	Semiconductor Components Unit			
Business	Ceramic Packages			
	Organic Packages and Boards			
	Others			
	Medical Devices			
	Jewelry and Applied Ceramic Related Products			
Electronic Components	Electronic Components			
Business	AVX Corporation			
	Industrial Tools Unit			
	Industrial Tools			
	Document Solutions Unit			
	Information Equipment (KDC <sup>**2)</sup>			
	Communications Unit			
<b>Solutions Business</b>				
	Information systems and Telecommunication Services (KCCS <sup>**1</sup> )			
	Others			
	Liquid Crystal Displays			
	Printing Devices			
	Smart Energy Business			

<sup>\*2</sup> Kyocera Document Solutions Inc.



# Aim of reorganization of business structure and priority measures for new business segments

# 1. Aim of reorganization of business structure

Strategic planning and execution across business divisions

Greater mobility of human resources and vitalization of organizations

Enhance efficiency and promote effective use of management resources

Implement speedier and dynamic management decisions that transcend the existing organization framework by delegating substantial authority of top management to the directors in charge of each segment

# 2. Priority measures for each business segment

**Core Components Business** 

Realize sales growth and improvements in profitability by focusing on growth fields such as 5G and semiconductors and strengthening technology development

Electronic Components
Business

Expand sales and profits by enhancing sales capabilities through the consolidation of global sales forces and maximizing synergy through a combination of manufacture and development resources



Establish New Brand

**Solutions Business** 

Build a new business model by utilizing communication technologies and software



3. Financial Forecasts for the Year Ending March 31, 2022



# Financial Forecasts for the Year Ending March 31, 2022

(Unit: Yen in millions)

		Year ended March 31, 2021		Year ending March 31, 2022		Change	
		Amount	% to sales revenue	Amount	% to sales	Amount	%
Sales revenue		1,526,897	100.0%	1,730,000	100.0%	203,103	13.3%
Operating profit		70,644	4.6%	117,000	6.8%	46,356	65.6%
Profit before incom	me taxes	117,559	7.7%	160,000	9.2%	42,441	36.1%
Profit attributable to owr	ners of the parent	90,214	5.9%	113,000	6.5%	22,786	25.3%
EPS (Basic-yen)		248.91	_	311.78	_	62.87	_
Capital expenditu	res	117,106	7.7%	170,000	9.8%	52,894	45.2%
Depreciation charge of pand equipment	property, plant	73,811	4.8%	100,000	5.8%	26,189	35.5%
R&D expenses		75,457	4.9%	90,000	5.2%	14,543	19.3%
Average	S\$	106 yen		105 yen			
exchange rate Eu	ıro	124 yen		125 y	en		

(Reference) Estimated foreign currency fluctuation effect on sales revenue and profit before income taxes for the year ending March 31, 2022 compared with the previous fiscal year.

Sales revenue: Approx. -6 billion yen / (No significant effect on profit)

Note: Forecast of EPS (Basic-yen) is calculated using the average number of shares outstanding for the year ended March 31, 2021. Please refer to "Cautionary Statements with respect to Forward-Looking Statements" on the last page.



# Summary of Financial Forecast for the Year Ending March 31, 2022

#### (1) Planning for record-high sales revenue

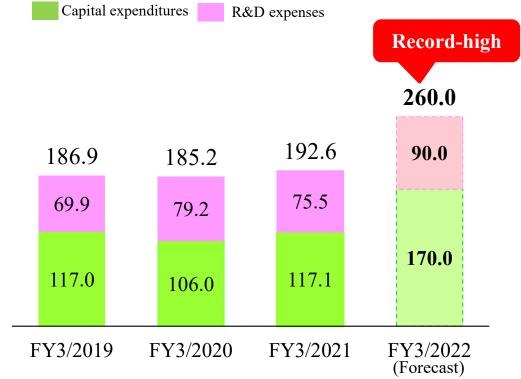
- Increase in demand for components in main markets
  - Components for 5G and semiconductor markets
  - ADAS-related components

#### (2) Continue active business investment

- Capital investment for further increasing production of strategic products
- > Accelerate development of new businesses



< Trend of Capital Expenditures and R&D Expenses (Yen in billions) >



Please refer to "Cautionary Statements with respect to Forward-Looking Statements" on the last page.



## Main Business Investments in FY3/2022

# Capital Expenditures: Increase production capacity of strategic products **Expand production capacity mainly for 5G related components**

#### Ceramic packages





Organic packages





Ceramic Capacitors





Kagoshima Sendai Plant Kyoto Ayabe Plant

Kagoshima Kokubu Plant

## **R&D:** Accelerate new business and new product development

Strengthen commercialization of development themes and new product development for medium- to-long-term growth

GaN(Gallium Nitride) AI Collaborative Robot **Systems Business System Business** 





**5G Smart Routers** 





**Local 5G System** 



**Promote verification** 

#### **Inkjet Printer**



**Promote development** for new product

Organize as a new business department from FY3/2022 **Full-scale deployment** in May 2021

testing toward launch

Please refer to "Cautionary Statements with respect to Forward-Looking Statements" on the last page.



# Sales Revenue Forecast by Reporting Segment for the Year Ending March 31, 2022

(Unit: Yen in millions)

	Year ended March 31, 2021				Change	
	Amount	% of sales revenue	Amount	% of sales revenue	Amount	%
Core Components Business	424,669	27.8%	455,000	26.3%	30,331	7.1%
Industrial & Automotive Components Unit	135,884	8.9%	145,000	8.4%	9,116	6.7%
Semiconductor Components Unit	263,595	17.3%	280,000	16.2%	16,405	6.2%
Others	25,190	1.6%	30,000	1.7%	4,810	19.1%
Electronic Components Business	273,002	17.9%	320,000	18.5%	46,998	17.2%
Solutions Business	835,213	54.7%	957,000	55.3%	121,787	14.6%
Industrial Tools Unit	193,066	12.6%	209,000	12.1%	15,934	8.3%
Document Solutions Unit	316,226	20.7%	370,000	21.4%	53,774	17.0%
Communications Unit	232,739	15.2%	270,000	15.6%	37,261	16.0%
Others	93,182	6.2%	108,000	6.2%	14,818	15.9%
Others	18,169	1.2%	28,000	1.6%	9,831	54.1%
Adjustments and eliminations	-24,156	-1.6%	-30,000	-1.7%	-5,844	_
Sales revenue	1,526,897	100.0%	1,730,000	100.0%	203,103	13.3%



# Business Profit (Loss) Forecast by Reporting Segment for the Year Ending March 31, 2022

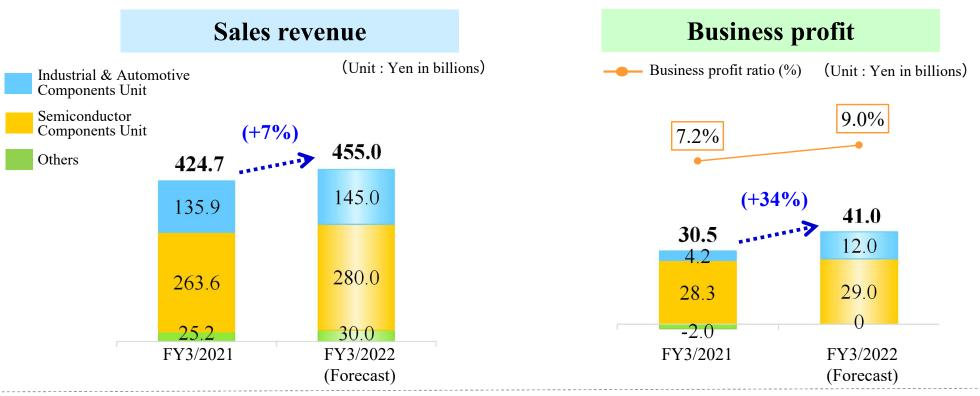
(Unit: Yen in millions)

						m m minons,
	Year ended March 31, 2021		Year en March 31	O	Chai	nge
	Amount	% to sales revenue	Amount	% to sales revenue	Amount	%
Core Components Business	30,549	7.2%	41,000	9.0%	10,451	34.2%
Industrial & Automotive Components Unit	4,241	3.1%	12,000	8.3%	7,759	183.0%
Semiconductor Components Unit	28,260	10.7%	29,000	10.4%	740	2.6%
Others	-1,952		0	0.0%	1,952	_
Electronic Components Business	23,000	8.4%	40,000	12.5%	17,000	73.9%
Solutions Business	37,506	4.5%	74,000	7.7%	36,494	97.3%
Industrial Tools Unit	15,721	8.1%	22,000	10.5%	6,279	39.9%
Document Solutions Unit	28,759	9.1%	42,000	11.4%	13,241	46.0%
Communications Unit	14,597	6.3%	12,000	4.4%	-2,597	-17.8%
Others	-21,571	_	-2,000	_	19,571	_
Others	-3,102	_	-15,000	_	-11,898	_
Total business profit	87,953	5.8%	140,000	8.1%	52,047	59.2%
Corporate and others	29,606	_	20,000	_	-9,606	-32.4%
Profit before income taxes	117,559	7.7%	160,000	9.2%	42,441	36.1%

Please refer to "Cautionary Statements with respect to Forward-Looking Statements" on the last page.



# Financial Forecasts for FY3/2022 by Reporting Segment (1) Core Components Business



#### <Major reasons for change>

#### **Industrial & Automotive Components Unit**

➤ Increase in demand for fine ceramic components for semiconductor processing equipment and automotive cameras along with the advance of ADAS

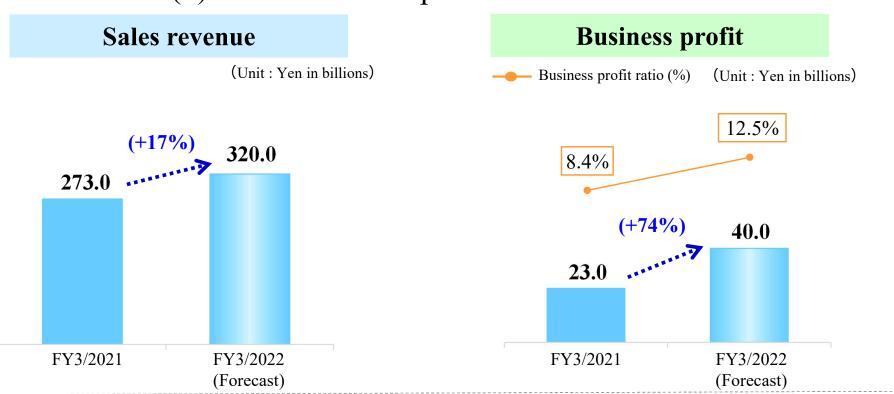
#### **Semiconductor Components Unit**

➤ Increase in demand for ceramic packages and organic packages for 5G capable smartphones and communication infrastructure

➤ Increase in profits due to higher sales revenue and cost reduction efforts such as a doubling of productivity in the Industrial & Automotive Components Unit



# Financial Forecasts for FY3/2022 by Reporting Segment (2) Electronic Components Business



#### <Major reasons for change>

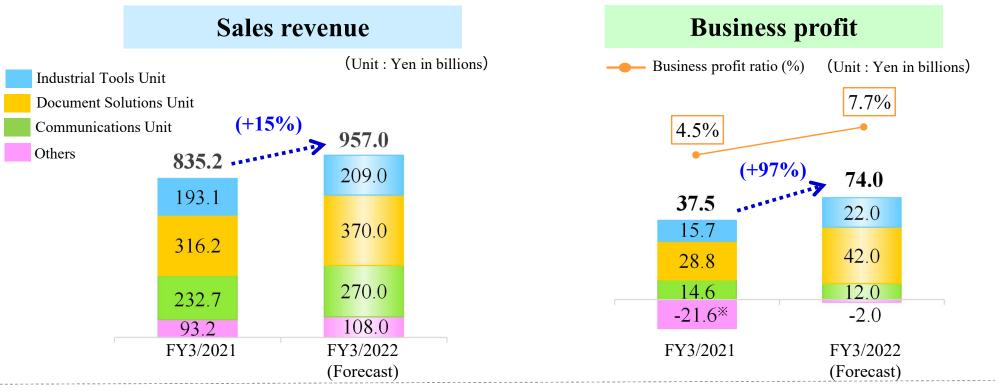
- ➤ Sales increase at AVX Corporation along with a recovery of demand in industrial markets and the automotive-related market
- ➤ Increase in demand for 5G-related and in-vehicle electronic components
- ➤ Sales increase due to further collaboration between Kyocera and AVX Corporation

➤ Increase in profits due to a rise in sales of high-profit products and cost reduction efforts

Please refer to "Cautionary Statements with respect to Forward-Looking Statements" on the last page.



# Financial Forecasts for FY3/2022 by Reporting Segment (3) Solutions Business



#### <Major reasons for change>

#### **Document Solutions Unit**

Recovery in demand for printers, MFPs and consumables and an increase in sales of the solution business and the inkjet printing business

#### **Communications Unit**

➤ Increase in sales of communications equipment for companies and 5G capable devices

- ➤ Increase in profits due to higher sales revenue and cost reduction efforts such as review of production system in each business
- \*\*An impairment loss of 11.5 billion yen was recorded in the smart energy business

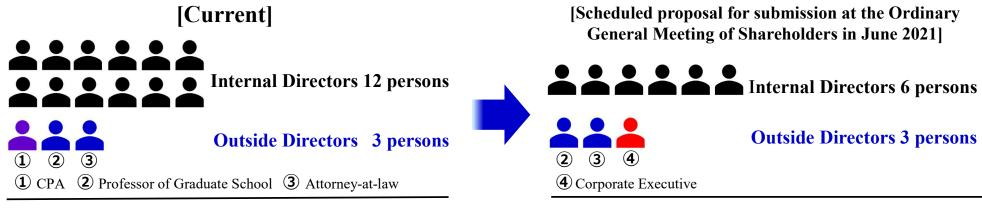


4. Enhance Corporate Value



# Initiatives for Strengthening Corporate Governance

# 1. Strengthening the supervisory functions of the Board of Directors



**Total 15 persons** 

**Total 9 persons** 

Toward a 1/3 ratio of Outside Directors

# 2. Appointment of Independent Outside Director

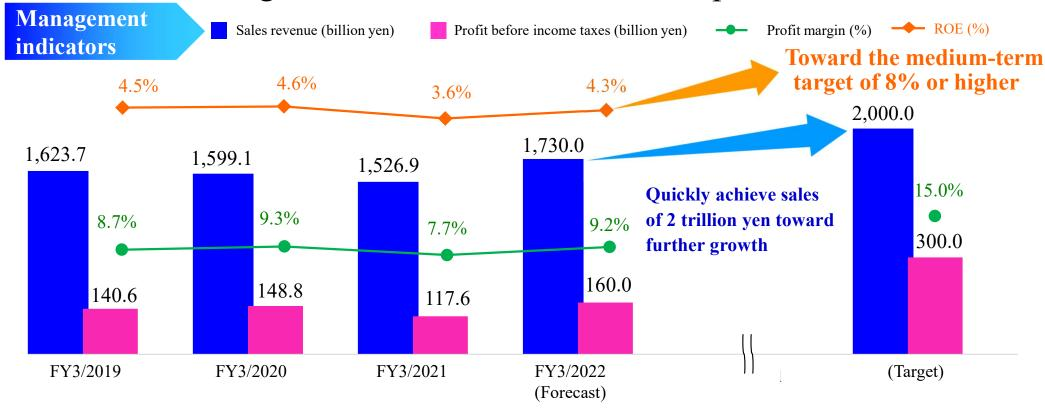
#### **New Candidate for Director**

(Scheduled proposal for submission at the Ordinary General Meeting of Shareholders in June 2021)

Name	New Title
Eiji Kakiuchi	Outside Director [Representative Director, Chairman, Member of the Board of SCREEN Holdings Co., Ltd.]



# Aiming for Sustainable Growth in Corporate Value



# Management measures

- Set ROE target
- Announce the appropriate implementation of share buybacks
- · Raise the dividend payout ratio
- Appoint female officers
- Introduce restricted stock compensation system

# **Consider initiatives for further strengthening our management base**

- · Implement organizational restructuring
- Strengthen the supervisory functions of the Board of Directors (aim for a 1/3 ratio of outside directors)  $^{\times}$
- Appoint corporate manager as an Outside Director \*

X Scheduled proposal for submission at the Ordinary General Meeting of Shareholders in June 2021

FY3/2019

committees

Establish nomination

and remuneration

FY3/2020

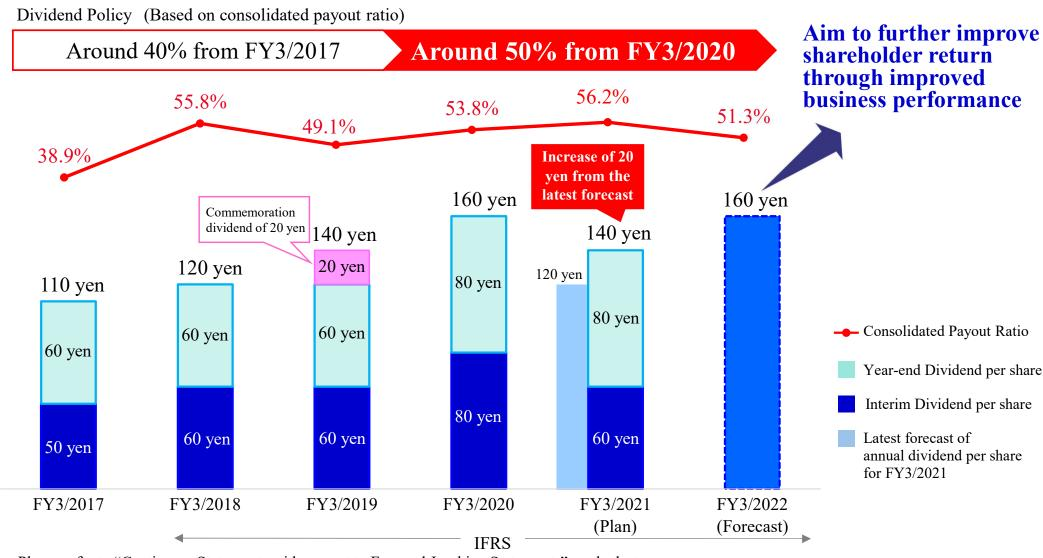
FY3/2021

FY3/2022



#### Shareholder Return

## <Trends in cash dividends per share and the payout ratio>





# Cautionary Statements with respect to Forward-Looking Statements

Certain of the statements made in this document are forward-looking statements, which are based on our current assumptions and beliefs in light of the information currently available to us. These forward-looking statements involve known and unknown risks, uncertainties and other factors. Such risks, uncertainties and other factors include, but are not limited to the following:

- (1) General conditions in the Japanese or global economy;
- (2) Unexpected changes in economic, political and legal conditions in countries where we operate or export;
- (3) The effect of foreign exchange fluctuations on our results of operations;
- (4) Intense competitive pressures to which our products are subject;
- (5) Fluctuations in the price and ability of suppliers to provide the required quantity of raw materials for use in our production activities;
- (6) Manufacturing delays or defects resulting from outsourcing or internal manufacturing processes;
- (7) The possibility that future initiatives and in-process research and development may not produce the desired results;
- (8) Companies or assets acquired by us not produce the returns or benefits, or bring in business opportunities;
- (9) Inability to secure skilled employees;
- (10) Damages on our information security systems from cyberattacks, etc. and significant costs in order to recover and maintain the systems;
- (11) Insufficient protection of our trade secrets and intellectual property rights including patents;
- (12) Expenses associated with licenses we require to continue to manufacture and sell products;
- (13) Unintentional conflict with laws and regulations or newly enacted laws and regulations;
- (14) Environmental liability and compliance obligations by tightening of environmental laws and regulations;
- (15) Inability to respond to global climate change problems or delay in such response, which may lead to increased costs and negatively impact our corporate brands;
- (16) Our market or supply chains being affected by plague, infectious diseases, terrorism, wars or similar events;
- (17) Earthquakes and other natural disasters affecting our headquarters and major facilities as well as our suppliers and customers;
- (18) Credit risk on trade receivables;
- (19) Fluctuations in the value of financial instruments held by us;
- (20) Impairment losses on property, plant and equipment, goodwill and intangible assets;
- (21) Uncertainty over income tax and deferred tax assets; and
- (22) Changes in accounting standards.

Due to such risks, uncertainties and other factors, our actual results, performance, achievements or financial condition may be substantially different from any future results, performance, achievements or financial condition expressed or implied by these forward-looking statements. We undertake no obligation to publicly update any forward-looking statements included in this document.

#### THE NEW VALUE FRONTIER



# **KYOCERA Corporation**